# <text>

5-1112

THE BEAUTY OF PREMIUM STONE & QUARTZ COUNTERTOPS - THE AFFORDABILITY OF AN MSI PRE-FAB

Natural Stone Gallerywww.naturalstonegallery.net13202 Murphy RoadStafford TX 77459713 778 0888

# PREFAB TYPES

There are four types of prefabs with various edge finishes. See the diagram and descriptions below.

# Peninsula

Peninsulas are perfect for dividing space between rooms with a bar seating area. Their edges are finished on two long sides and one short side.

Island

Island prefabs are finished on all four sides. They won't need to go against a wall and can stand alone in the kitchen.

# Vanity


Vanity prefabs are a smaller version of our standard prefab. Their edges are finished on two short sides and one long side. They're great for bathrooms and laundry rooms that need that extra sink.

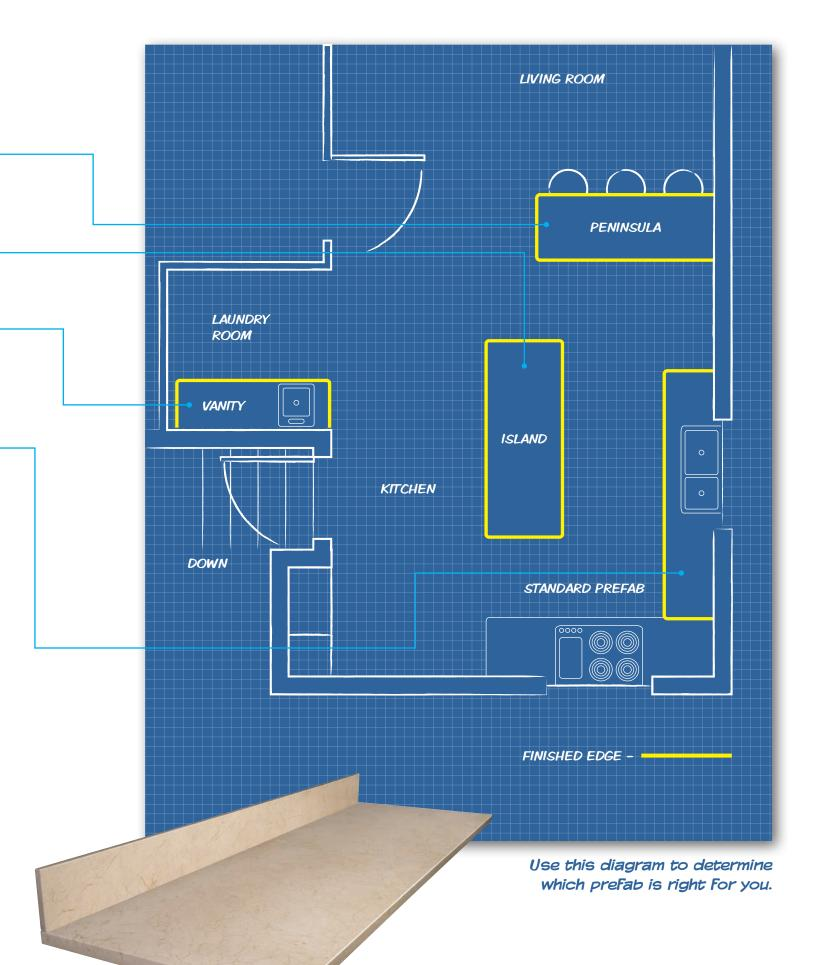
# **Standard Prefabs**

Standard prefabs are finished on one long edge and two short edges. This prefab is our most common. With just a small amount of fabrication to fit your sink or stove they're ready to go right on your cabinets as your kitchen countertop.

# EDGE FINISHES

Edge finish will be determined by the thickness and/or type of prefab slab you choose. 2cm Natural Stone Prefabs come in a *Laminated Flat Edge*. 3cm Natural Stone Prefabs come in *Flat Edge*. Our 2cm Q<sup>™</sup> Premium Natural Quartz slabs and Natural Stone Vanities come in a *Laminated Flat Edge*.

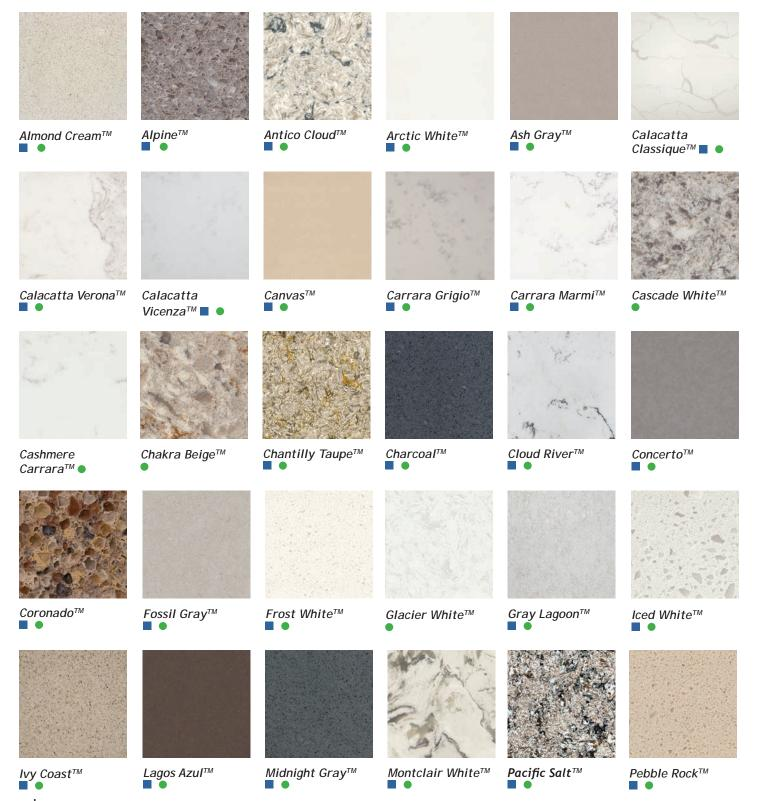




Crema Marfil prefab with back splash shown here in 2cm Laminated Flat Edge.

PRE FABRICATED SYMBOL KEY: PRE-FAB ● 112"x26"x2cm — PRE-FAB ◆ 112"x26"x3cm — PRE-FAB ● 100"x26"x2cm — PRE-FAB ● 100"x26"x3cm ISLAND ■ 108"x42"x2cm — PENINSULA ■ 98"x36"x2cm — VANITY SIZE ■ 84"x26"x2cm

### <u>Q</u><sup>™</sup> <u>Premuim Natural Quartz</u>







Perla White™ ■ ●







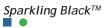
Statuary Classique<sup>™</sup> Stellar Gray<sup>™</sup>

Silverado™ ■ ●



Snow White™ ■ ●



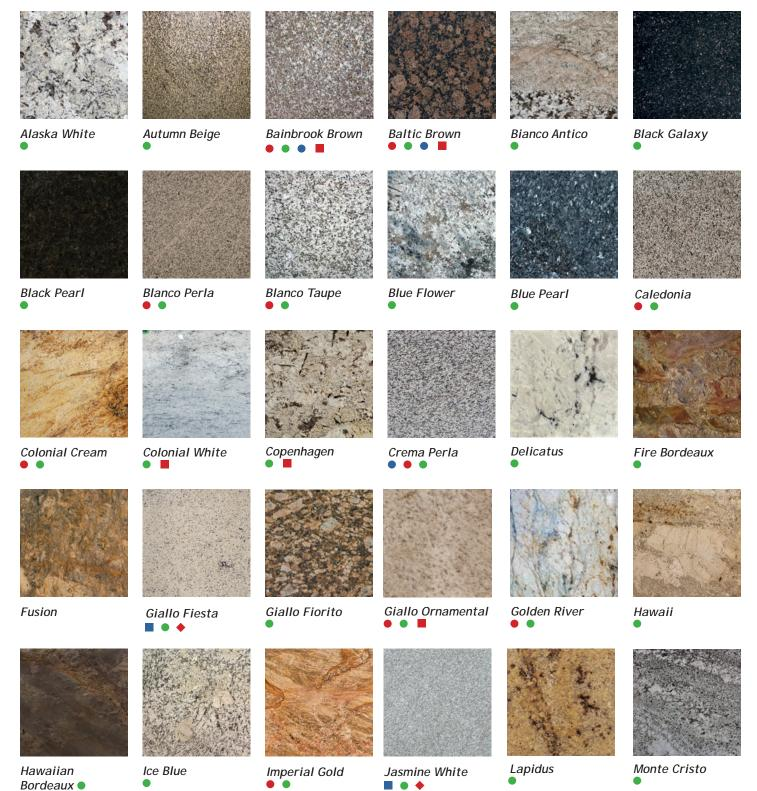




Sparkling Gray™ ■ ●

PRE FABRICATED SYMBOL KEY: PRE-FAB ● 112"x26"x2cm – PRE-FAB ◆ 112"x26"x3cm – PRE-FAB ● 100"x26"x2cm – PRE-FAB ● 100"x26"x3cm ISLAND ■ 108"x42"x2cm – PENINSULA ■ 98"x36"x2cm – VANITY SIZE ■ 84"x26"x2cm

### Granite








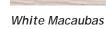
 PRE FABRICATED SYMBOL KEY:
 PRE-FAB
 ● 112"x26"x2cm
 PRE-FAB
 ● 112"x26"x3cm
 PRE-FAB
 ● 100"x26"x2cm
 PRE-FAB
 ● 100"x26"x3cm

 ISLAND
 ■ 108"x42"x2cm
 PENINSULA
 ■ 98"x36"x2cm
 VANITY SIZE
 ■ 84"x26"x2cm

## Granite (cont.)



Taj Mahal



PRE FABRICATED SYMBOL KEY: PRE-FAB • 112"x26"x2cm - PRE-FAB • 112"x26"x3cm - PRE-FAB | 100"x26"x2cm - PRE-FAB | 100"x26"x3cm ISLAND 📕 108" x42" x2cm – PENINSULA 📕 98" x36" x2cm – VANITY SIZE 📕 84" x26" x2cm

## Marble













Emperador light




Arabescato Venato

Arabescus White 

Carrara White 











Rain Forest

## Limestone



Caramel



Durango 



Latte 



We have the resources available to handle large projects needing multiple pre fabricated tops within similar sizes and edge finishes. We are experienced in working projects with industries like:

- Hospitality Marriott Hotels, W Hotels, Mandalay Bay Resort and Casino
- Retail Peet's Coffee & Tea, Forever 21
- Educational USC (University of Southern California), University of Nevada

NSG will handle your "*Cut To Size* "Pre Fab Program from start to finish ensuring top level efficiency, proper production, quality assurance, shipment planning, and value pricing. We maintain resources and partnerships across the globe to handle small to large scale projects; and your work will be professionally managed and supervised through our project management experts.



