









Your resou

Our dedicated sales representatives are not just a voice on the phone, they're right where you are.

They stand ready to provide expert guidance and support, making your experience with us both convenient and tailored to your unique requirements. To start the ordering process, contact your local representative at srpplayground.com/find-a-rep.

Helping you say goodbye to bidding and hello to contract pricing.

To help ease the strain of bid solicitation, Superior has opportunities for organizations to utilize national purchasing power by buying our products through reputable purchasing cooperatives. Learn more at srpplayground.com/buying-cooperatives.







ValuePoint HGACBUY.org GSA Advantage





SRP-X

A themed playground is like an open book, where every structure and element tells a unique story.

A playground is a canvas for storytelling.
As children climb, swing, and slide, they're not just having fun — they're living out stories of bravery, discovery, and friendship.
As experts in creating one-of-a-kind playgrounds, our team will work with you to tell the story of your community through a themed playground.

View Our Designs on Page 32









Providing inclusive play opportunities for a community is essential to ensure that every child of every ability can experience the joys of play and social interaction. Inclusive playgrounds promote empathy, break down barriers, and foster a sense of belonging among children of diverse abilities.

Inclusive Play Considerations

Access Points

Provide multiple opportunities for individuals to independently access play and engage in intuitive play patterns.

Integration

Include play events that children of all abilities can access throughout the play environment in order to encourage inclusion among all children.

Offer a balance of play activities that support the physical, social-emotional, sensory, cognitive, and communicative needs of all children.



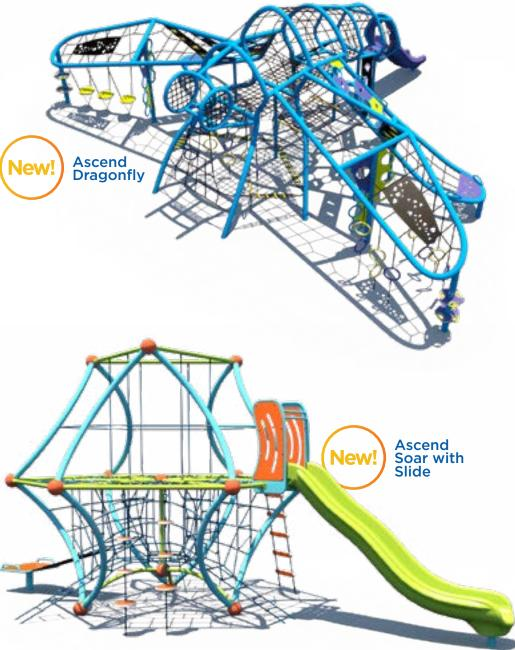












Fun and challenging, our Ascend Rope Climbers bring adventure to any playground. With durable ropes and steel frames, they'll keep children moving while developing strength, coordination, and confidence.

Learn more on page 116.





SISTEM

Our new SISTEM panels are designed with 6 core benefits: sensory, interactive, science, technology, engineering, and math.

Learn more on page 135.

New! Ploto C



The Tower Series offers an exhilarating experience that allows children to ascend to impressive heights while enjoying thrilling slides, challenging climbs, and panoramic views. These structures create an unforgettable environment for children to explore and conquer. These structures are designed fully enclosed with panels or barriers and meet ASTM standards for playground equipment.

Learn more on page 66.





Featured Production of the contract of the con



Our recycled playground line, Grounds For Play®, has the natural look of wood but requires minimal maintenance. The posts and decks are made from reclaimed post-consumer plastic products like milk jugs. What's more, our recycled line focuses on early childhood development with play themes around dramatic play, nature play, art play, and more. You can also get all the benefits of this line through our themed recycled series.

Discover more at groundsforplay.com.





















28 Superior RECREATIONAL PRODUCTS











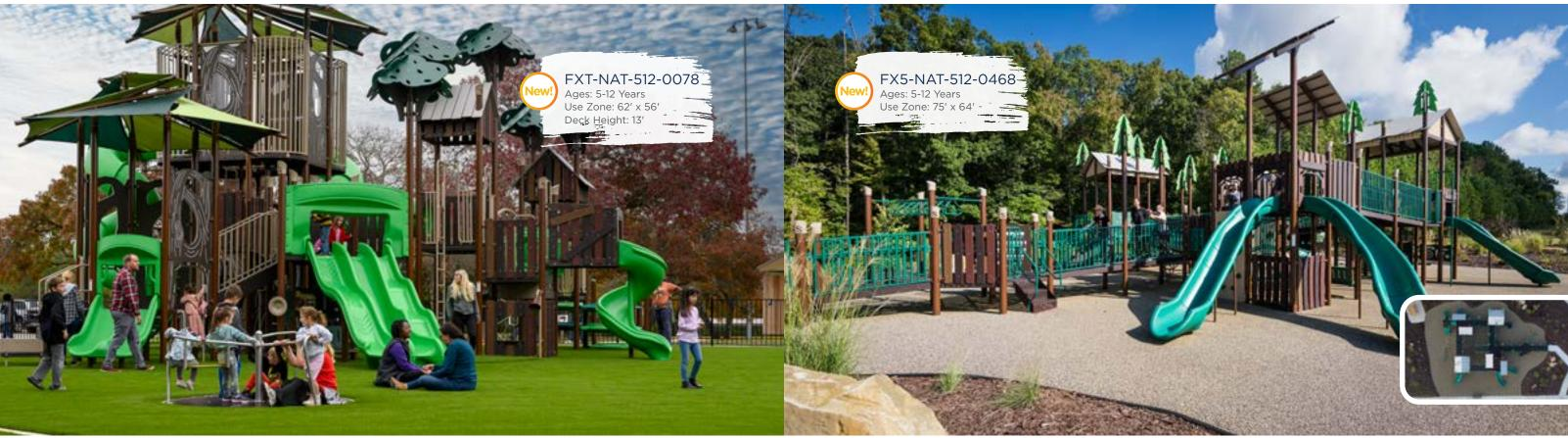













MODEL	AGES	CAPACITY	SIZE	USE ZONE	FALL HEIGHT	EST. TIMBER COUNT	ADA
FX5-NAT-512-0519	5-12	82	35′ x 30′	47' x 41'	7′	38	Yes
FXT-NAT-512-0078	5-12	168	50' x 43'	62' x 56'	13′	51	Yes

MODEL	AGES	CAPACITY	SIZE	USE ZONE	FALL HEIGHT	EST. TIMBER COUNT	ADA
FX5- NAT-212-0373	2-12	130	45′ x 36′	57′ x 47′	7′	55	Yes
FX5-NAT-512-0468	5-12	235	69' x 51'	75′ x 64′	7′	69	Yes







MODEL	AGES	CAPACITY	SIZE	USE ZONE	FALL HEIGHT	EST. TIMBER COUNT	ADA
FX5-NAT-512-0218	5-12	85	30' x 23'	42′ x 35′	6′	34	Yes
FX5-NAT-512-0389	5-12	86	43' x 31'	56' x 44'	8′	43	Yes

MODEL	AGES	CAPACITY	SIZE	USE ZONE	FALL HEIGHT	EST. TIMBER COUNT	ADA
FX5-MAR-212-0108	5-12	114	41' x 21'	53′ x 32′	6′	40	Yes
FX5-MAR-512-0372	5-12	104	66' x 40'	80′ x 48′	7′	61	Yes







MODEL	AGES	CAPACITY	SIZE	USE ZONE	FALL HEIGHT	EST. TIMBER COUNT	ADA
FX5-MAR-212-0290	2-12	38	24' x 13'	35′ x 25′	5′	24	Yes
FX5-NAT-212-0302	2-12	42	33' x 29'	45' x 39'	6′	34	Yes

MODEL	AGES	CAPACITY	SIZE	USE ZONE	FALL HEIGHT	EST. TIMBER COUNT	ADA
FX5-CAS-512-0465	5-12	104	36' x 35'	49' x 46'	6′	44	Yes
FX5-WST-512-0305	5-12	123	44' x 31'	56' x 42'	7′	48	Yes





MODEL	AGES	CAPACITY	SIZE	USE ZONE	FALL HEIGHT	EST. TIMBER COUNT	ADA
FX5-WST-212-0309	2-12	87	31′ x 30′	43' x 43'	6′	37	Yes
FX5-WST-512-0074	5-12	88	40' x 23'	49' x 33'	6′	38	Yes

MODEL	AGES	CAPACITY	SIZE	USE ZONE	FALL HEIGHT	EST. TIMBER COUNT	ADA
FX5-CTL-512-0216	5-12	58	27' x 23'	39' x 35'	6′	30	Yes
FXT-CTL-512-0072	5-12	39	24' x 19'	35' x 34'	10′	29	Yes









MODEL	AGES	CAPACITY	SIZE	USE ZONE	FALL HEIGHT	EST. TIMBER COUNT	ADA
FX5-SPC-512-0082	5-12	104	38′ x 32′	52' x 45'	8′	45	Yes
FX5-AIR-512-0469	5-12	88	39' x 28'	51' x 40'	8′	42	Yes

MODEL	AGES	CAPACITY	SIZE	USE ZONE	FALL HEIGHT	EST. TIMBER COUNT	ADA
FX5-EFR-212-0183	2-12	68	33' x 23'	45′ x 35′	5′	33	Yes
FX5-TRN-212-0418	2-12	74	35′ x 15′	47' x 27'	4'	32	Yes





MODEL	AGES	CAPACITY	SIZE	USE ZONE	FALL HEIGHT	EST. TIMBER COUNT	ADA
FXT-EFR-512-0074	5-12	119	47' x 43'	58′ x 32′	10′	42	Yes
FX5-EFR-212-0162	2-12	87	24' x 22'	36' x 22'	5′	30	Yes

MODEL	AGES	CAPACITY	SIZE	USE ZONE	FALL HEIGHT	EST. TIMBER COUNT	ADA
FX5-EFR-212-0333	2-12	54	24' x 20'	36' x 30'	4′	29	Yes
FX5-SPT-212-0240	2-12	85	42' x 29'	52' x 41'	6′	40	Yes





MODEL	AGES	CAPACITY	SIZE	USE ZONE	FALL HEIGHT	EST. TIMBER COUNT	ADA
FX5-SPT-212-0265	2-12	117	38′ x 35′	50′ x 47′	7′	43	Yes
FXT-SPT-512-0071	5-12	201	53' x 43'	66' x 57'	13′	51	Yes

MODEL	AGES	CAPACITY	SIZE	USE ZONE	FALL HEIGHT	EST. TIMBER COUNT	ADA
FXT-CVL-512-0076	5-12	168	46′ x 43′	58′ x 57′	13′	50	Yes
FX5-CVL-212-0350	2-12	199	56' x 29'	69' x 41'	6′	45	Yes

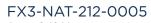
Themed Economy Series

By using 3.5" posts, our themed economy series saves money



FX3-SHP-512-0008 Ages: 5-12 Years Use Zone: 47' x 36' Concept Only*

MODEL	AGES	CAPACITY	SIZE	USE ZONE	FALL HEIGHT	EST. TIMBER COUNT	ADA
FX3-SHP-212-0007	2-12	45	30′ x 19′	42' x 31'	5′	30	Yes
FX3-SHP512-001	5-12	57	35′ x 24′	47' x 36'	7′	36	Yes



Ages: 2-12 Years Use Zone: 31' x 28'







ADA	EST. TIMBER COUNT	FALL HEIGHT	USE ZONE	SIZE	CAPACITY	AGES	MODEL	
Yes	34	5′	31' x 28'	19' x 16'	27	2-12	FX3-NAT-212-0005	
Yes	33	7′	46′ x 33′	34' x 21'	40	5-12	FX3-NAT-512-0006	
	33	7'	46' x 33'	34' x 21'	40	5-12		

Themed Economy Series

FX3-FRM-212-0009

Ages: 2-12 Years Use Zone: 33' x 29' Concept Only*





FX3-FRM-512-0010



MODEL	AGES	CAPACITY	SIZE	USE ZONE	FALL HEIGHT	EST. TIMBER COUNT	ADA
FX3-FRM-212-0009	2-12	33	17' × 21'	33' x 29'	5′	26	Yes
FX3-FRM-512-0010	5-12	42	30' x 24'	44' x 38'	8′	38	Yes





MODEL	AGES	CAPACITY	SIZE	USE ZONE	FALL HEIGHT	EST. TIMBER COUNT	ADA
FX3-CAS-212-0012	2-12	22	21' x 12'	33' x 24'	5′	24	Yes
FX3-CAS-512-0013	5-12	28	24' x 24'	37' x 36'	7′	31	Yes





MODEL	AGES	CAPACITY	SIZE	USE ZONE	FALL HEIGHT	EST. TIMBER COUNT	ADA
FX3-WST-205-0001	2-5	29	19' x 17'	31' x 29'	4'	25	Yes
FX3-WST-212-0002	2-12	29	19' x 19'	31' x 31'	5′	26	Yes





MODEL	AGES	CAPACITY	SIZE	USE ZONE	FALL HEIGHT	EST. TIMBER COUNT	ADA
FX3-TRN-212-0015	2-12	41	28' x 16'	40' x 29'	6′	29	Yes
FX3-TRN-512-0016)	5-12	51	39' x 16'	53′ x 27′	8′	36	Yes







MODEL	AGES	CAPACITY	SIZE	USE ZONE	FALL HEIGHT	EST. TIMBER COUNT	ADA
FXR-COT-212-0157	2-12	82	32′ x 25′	44' x 37'	6′	35	Yes
FXR-COT-205-0169	2-5	60-65	25' x 24'	37' x 36'	4'	31	Yes

FXR-COT-205-0187

Age Group: 2-5 Years Use Zone: 35' x 28'



FXR-COT-205-0156

Age Group: 2-5 Years Use Zone: 32' x 28'



FXR-COT-205-0191 Age Group: 2-5 Years Use Zone: 30' x 22'





MODEL	AGES	CAPACITY	SIZE	USE ZONE	FALL HEIGHT	EST. TIMBER COUNT	ADA
FXR-COT-205-0187	2-5	10-15	22' x 16'	35′ x 28′	4'	27	Yes
FXR-COT-205-0156	2-5	45-50	20' x 16'	32' x 28'	4'	25	Yes
FXR-COT-205-0191	2-5	25-30	18' x 13'	30' x 22'	3′	22	Yes





MODEL	AGES	CAPACITY	SIZE	USE ZONE	FALL HEIGHT	EST. TIMBER COUNT	ADA
FXR-SHP-512-0076B	5-12	129	44' x 22'	59′ x 34′	8′	43	Yes
FXR-SHP-205-0076A	2-5	53	20' x 16'	32' x 29'	4'	24	Yes

MODEL	AGES	CAPACITY	SIZE	USE ZONE	FALL HEIGHT	EST. TIMBER COUNT	ADA
FXR-SHP-212-0091	2-12	47	25' x 17'	37' x 29'	6′	28	Yes
FXR-BCH-205-0186	2-5	35	21' x 17'	33' x 29'	4'	25	Yes





MODEL	AGES	CAPACITY	SIZE	USE ZONE	FALL HEIGHT	EST. TIMBER COUNT	ADA
FXR-SHP-205-0180	2-5	106	30′ x 19′	42′ x 30′	4'	31	Yes
FXR-NAT-205-0030	2-5	64	21' x 14'	33' x 25'	4'	25	Yes

MODEL	AGES	CAPACITY	SIZE	USE ZONE	FALL HEIGHT	EST. TIMBER COUNT	ADA
FXR-NAT-512-0082	5-12	99	31′ x 28′	43′ x 38′	6′	32	Yes
FXR-FRM-205-0038	2-5	35	22' x 15'	34' x 27'	4'	26	Yes





MODEL	AGES	CAPACITY	SIZE	USE ZONE	FALL HEIGHT	EST. TIMBER COUNT	ADA
FXR-SPC-205-0131	2-5	80	30' x 28'	44' x 41'	4'	36	Yes
FXR-TRN-212-0093	2-12	67	33' x 20'	45' x 32'	5′	32	Yes

MODEL	AGES	CAPACITY	SIZE	USE ZONE	FALL HEIGHT	EST. TIMBER COUNT	ADA
FXR-TRN-512-0029	5-12	120	49′ x 37′	61′ x 49′	7′	51	Yes
FXR-WST-212-0099	2-12	36	28' x 20'	40' x 32'	5′	30	Yes










MODEL	AGES	CAPACITY	SIZE	USE ZONE	FALL HEIGHT	TOWER DECK HEIGHT	EST. TIMBER COUNT	ADA
FXT-GEN-512-0006	5-12	75	29' x 30'	43' x 40'	14'	14′	36	Yes
FXT-WIR-512-0023	5-12	109	54' x 49'	66' x 63'	14'	14′	62	Yes
FXT-GEN-512-0035	5-12	88	47' x 40'	51′ x 46′	10'	10′	44	Yes





MODEL	AGES	CAPACITY	SIZE	USE ZONE	FALL HEIGHT	TOWER DECK HEIGHT	EST. TIMBER COUNT	ADA
FXT-GEN-512-0007	5-12	97	28' x 27'	40′ x 38′	13′	13′	34	Yes
FXT-GEN-512-0000	5-12	82	41' x 33'	56' x 46'	14′	14′	46	Yes





MODEL	AGES	CAPACITY	SIZE	USE ZONE	FALL HEIGHT	TOWER DECK HEIGHT	EST. TIMBER COUNT	ADA
FXT-GEN-512-0034	5-12	87	47' x 41'	59′ x 53′	14′	14′	55	Yes
FXT-GEN-512-0003	5-12	115	49' x 43'	62′ x 57′	13′	13′	49	Yes



FXT-GEN-512-0025 Age Group: 5-12 Years Use Zone: 37' x 30'



MODEL	AGES	CAPACITY	SIZE	USE ZONE	FALL HEIGHT	TOWER DECK HEIGHT	EST. TIMBER COUNT	ADA
FXT-GEN-512-0011	5-12	67	56' x 37'	67′ x 52′	10′	10′	55	Yes
FXT-GEN-512-0025	5-12	62	25' x 18'	37' x 30'	10′	12'	29	Yes





MODEL	AGES	CAPACITY	SIZE	USE ZONE	FALL HEIGHT	TOWER DECK HEIGHT	EST. TIMBER COUNT	ADA
FXT-GEN-512-0015	5-12	148	59' x 57'	71′ x 66′	14′	14′	77	Yes
FXT-WIR-512-0012	5-12	85	46' x 22'	58' x 34'	12′	12′	41	Yes









MODEL	AGES	CAPACITY	SIZE	USE ZONE	FALL HEIGHT	EST. TIMBER COUNT	ADA
PS5-70851-2	5-12	100-110	42′ x 46′	54′ x 58′	7′	48	Yes
PS3-73103	5-12	40-45	57' v 33'	70' x 45'	8'	50	Ves

MODEL	AGES	CAPACITY	SIZE	USE ZONE	FALL HEIGHT	EST. TIMBER COUNT	ADA
PS3-71844-2	5-12	69	40′ x 38′	52′ x 50′	6′	46	Yes
PS3-71392-1	5-12	55-60	35′ x 30′	47' x 42'	7′	40	Yes







MODEL	AGES	CAPACITY	SIZE	USE ZONE	FALL HEIGHT	EST. TIMBER COUNT	ADA
PS5-72128-1	5-12	65-70	54′ x 28′	66' x 40'	8′	48	Yes
PS5-72546	5-12	70-75	52' x 16'	64' x 28'	6′	41	Yes

MODEL	AGES	CAPACITY	SIZE	USE ZONE	FALL HEIGHT	EST. TIMBER COUNT	ADA
PS3-31596	5-12	35-40	18' x 34'	30' x 46'	7′	32	Yes
PS3-72993	5-12	40-45	20' x 30'	32' x 42'	7′	32	Yes





MODEL	AGES	CAPACITY	SIZE	USE ZONE	FALL HEIGHT	EST. TIMBER COUNT	ADA
PS3-73102	5-12	45-50	50' x 22'	62′ x 34′	8′	44	Yes
PS3-72559	5-12	35-40	10' x 28'	22' x 40'	6′	28	Yes



MODEL	AGES	CAPACITY	SIZE	USE ZONE	FALL HEIGHT	EST. TIMBER COUNT	ADA
PS5-73057-4	5-12	66	21' x 19'	43' x 31'	8′	33	No
PS5-73160	5-12	50-55	42' x 20'	54' x 32'	10′	42	Yes

5-12 Years





MODEL	AGES	CAPACITY	SIZE	USE ZONE	FALL HEIGHT	EST. TIMBER COUNT	ADA
PS3-71784-1	5-12	45-50	43' x 30'	55′ x 42′	6′	42	Yes
PS5-73088	5-12	105-115	38' x 45'	50' x 57'	7′	51	Yes





ER COUNT ADA
Yes
9 Yes





MODEL	AGES	CAPACITY	SIZE	USE ZONE	FALL HEIGHT	EST. TIMBER COUNT	ADA
PS3-71816	2-12	40-45	32' x 21'	44' x 33'	5′	35	Yes
PS3-72624-1	2-12	15-20	18' v 19'	30' x 31'	6'	26	Ves

MODEL	AGES	CAPACITY	SIZE	USE ZONE	FALL HEIGHT	EST. TIMBER COUNT	ADA
PS3-71835	2-12	40-45	35′ x 20′	35′ x 20′	4′	35	Yes
PS5-71477	2-12	25-30	24' x 20'	36' x 32'	5′	30	Yes





MODEL	AGES	CAPACITY	SIZE	USE ZONE	FALL HEIGHT	EST. TIMBER COUNT	ADA
PS3-70852-1	2-12	15-20	19' x 19'	31′ x 31′	6′	28	Yes
PS3-71067	2-12	30-35	28' x 10'	40' x 22'	5′	32	Yes

MODEL	AGES	CAPACITY	SIZE	USE ZONE	FALL HEIGHT	EST. TIMBER COUNT	ADA
PS3-71313	2-12	20-25	27' x 11'	39' x 23'	6′	28	Yes
PS5-72998	2-12	75-80	37′ x 25′	49' x 37'	5′	36	Yes







MODEL	AGES	CAPACITY	SIZE	USE ZONE	FALL HEIGHT	EST. TIMBER COUNT	ADA
PS3-31908	2-12	35-40	23' x 17'	35′ x 29′	4'	32	Yes
PS3-70570	2-12	20-25	27' x 17'	39' x 29'	6′	28	Yes



MODEL	AGES	CAPACITY	SIZE	USE ZONE	FALL HEIGHT	EST. TIMBER COUNT	ADA
PS3-73127	2-12	35-40	29' x 18'	41' x 30'	6′	33	Yes
PS5-73165	2-12	60-65	44' x 22'	56' x 34'	5′	40	Yes

2-12 Years





MODEL	AGES	CAPACITY	SIZE	USE ZONE	FALL HEIGHT	EST. TIMBER COUNT	ADA
PS3-72374	2-12	30-35	30′ x 13′	42' x 25'	4'	30	Yes
PS5-73095	2-12	30-35	31' x 23'	43′ x 35′	5′	32	Yes





MODEL	AGES	CAPACITY	SIZE	USE ZONE	FALL HEIGHT	EST. TIMBER COUNT	ADA
PS3-72373	2-12	30-35	29' x 18'	41' x 30'	4′	33	Yes
PS3-73034	2-12	65-70	37' x 22'	49' x 34'	6′	36	Yes







MODEL	AGES	CAPACITY	SIZE	USE ZONE	FALL HEIGHT	EST. TIMBER COUNT	ADA
PS5-73003	2-5	50-55	45′ x 23′	57′ x 35′	4′	39	Yes
PS3-72028-3	2-5	45-50	23' x 16'	35' x 28'	3′	27	Yes

MODEL	AGES	CAPACITY	SIZE	USE ZONE	FALL HEIGHT	EST. TIMBER COUNT	ADA
PS3-71158	2-5	20-25	16' x 12'	28' x 24'	3′	22	Yes
PS3-72999	2-5	25-30	17' x 16'	29' x 28'	4'	23	Yes





MODEL	AGES	CAPACITY	SIZE	USE ZONE	FALL HEIGHT	EST. TIMBER COUNT	ADA
PS3-31385-1	2-5	30-35	12' x 21'	24' x 33'	4′	30	Yes
PS3-31400-1	2-5	25-30	16' x 24'	28' x 36'	5′	33	Yes

MODEL	AGES	CAPACITY	SIZE	USE ZONE	FALL HEIGHT	EST. TIMBER COUNT	ADA
PS3-71098-2	2-5	30-35	26' x 19'	38′ x 31′	3′	30	Yes
PS3-72549	2-5	25-30	30' x 18'	42' x 30'	4'	33	Yes

2-5 Years



PS3-73009 Age Group: 2-5 Years Use Zone: 30' x 34' Available Without Shade PS3-73009-1

MODEL	AGES	CAPACITY	SIZE	USE ZONE	FALL HEIGHT	EST. TIMBER COUNT	ADA
PS3-73017-1	2-5	30-35	26' x 09'	38′ x 21′	3'	27	Yes
PS3-73009	2-5	35-40	18' x 22'	30′ x 34′	3'	27	Yes





MODEL	AGES	CAPACITY	SIZE	USE ZONE	FALL HEIGHT	EST. TIMBER COUNT	ADA
PS3-73099	2-5	25-30	21' x 16'	33' x 28'	4′	28	Yes
PS3-72936-1	2-5	20-25	19' x 11'	31' x 23'	4′	24	Yes



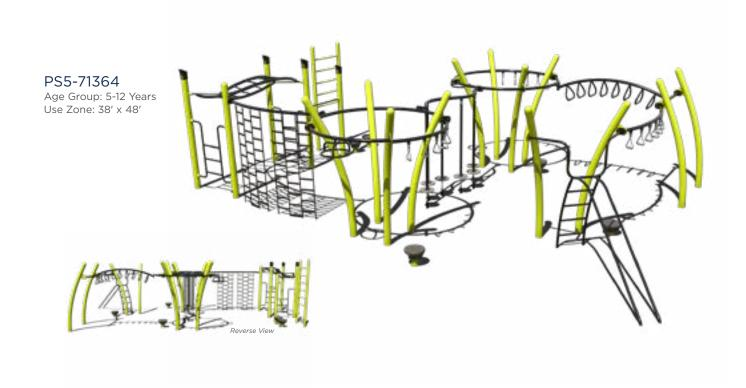


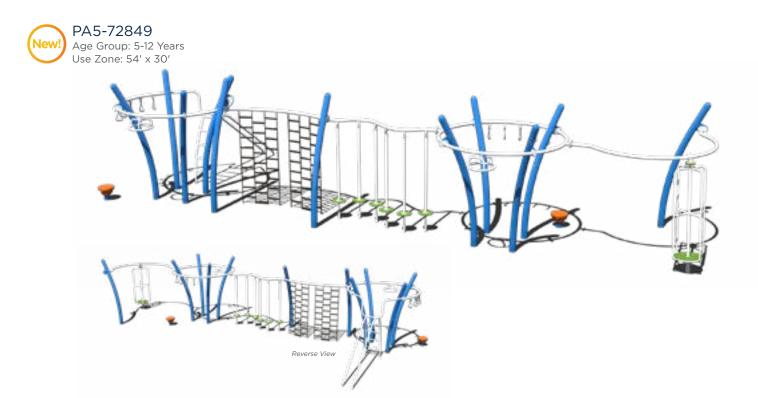


MODEL	AGES	CAPACITY	SIZE	USE ZONE	FALL HEIGHT	EST. TIMBER COUNT
PA5-70728	5-12	20-25	24' x 13'	46' x 25'	8′	32
PS5-72175	5-12	20-25	44′ x 18′	56' x 30'	7′	41

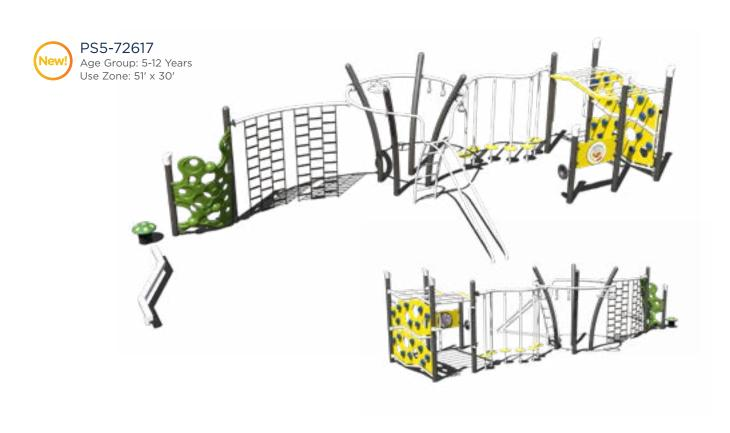
This 5" steel post series keeps children active with its obstacle course-like activities.







MODEL	AGES	CAPACITY	SIZE	USE ZONE	FALL HEIGHT	EST. TIMBER COUNT
PS5-73101	5-12	30-35	28' x 30'	40' x 42'	8'	26
PA5-72849	5-12	20-25	42' x 18'	54' x 30'	7′	41



MODEL	AGES	CAPACITY	SIZE	USE ZONE	FALL HEIGHT	EST. TIMBER COUNT
PS5-71364	5-12	25-30	26' x 36'	38′ x 48′	7′	40
PS5-72617	5-12	20-25	39' x 18'	51' x 30'	7′	40

Quick Ship

Choose from these six play structures in either the Terra or Spring Storm color scheme and your playground will ship within 5-8 business days, excluding holidays.

PS3-70693

Age Group: 2-5 Years Use Zone: 32' x 22'





PS3-73077 Age Group: 2-5 Years Use Zone: 28' x 27'





PS3-31905 Age Group: 2-12 Years Use Zone: 30' x 30'





MODEL	AGES	CAPACITY	SIZE	USE ZONE	FALL HEIGHT	EST. TIMBER COUNT	ADA
PS3-70693	2-5	20-25	20' x 10'	32' x 22'	3'	22	Yes
PS3-72216	2-5	15-20	16' x 15'	28' x 27'	3'	25	Yes
PS3-31905	2-12	20-25	18' x 18'	30' x 30'	5′	25	Yes

PS3-72329

Age Group: 5-12 Years Use Zone: 36' x 31'



PS3-32207 Age Group: 5-12 Years

Use Zone: 30' x 30'





PS3-72338

Age Group: 5-12 Years Use Zone: 37' x 32'










MODEL	AGES	CAPACITY	SIZE	USE ZONE	FALL HEIGHT	EST. TIMBER COUNT	ADA
PS3-72329	5-12	25-30	24' x 19'	36' x 31'	6′	28	Yes
PS3-32207	5-12	15-20	18' x 18'	30' x 30'	7′	26	Yes
PS3-72338	5-12	35-40	25' x 20'	37' x 32'	7′	31	Yes







TTL-0001XX Age Group: 6-23 Months Use Zone: 15' x 08'

Available With Shade TTL-0021XX







TTL-0022XX Age Group: 6-23 Months Use Zone: 17' x 13'

Available Without Shade TTL-0002XX







TTL-0003XX Age Group: 6-23 Months Use Zone: 18' x 16'

Available With Shade TTL-0023XX





MODEL	AGES	CAPACITY	SIZE	USE ZONE	FALL HEIGHT	ACTIVITIES	EST. TIMBER COUNT
TTL-0001XX	6-23 Mo.	12	10' x 04'	15' x 08'	24"	5	10
TTL-0002XX	6-23 Mo.	17	12' x 09'	17' x 13'	24"	7	13
TTL-0003XX	6-23 Mo.	24	13' × 13'	18' x 16'	30"	10	15















AIG012

Age Group: 6-23 Months Capacity: 7 Structure Size: 11' x 2 ½' Use Zone: 24' x 15' Includes:

- Slide
- Bongos
- Finger Maze
- Stairs





AIGO21

Age Group: 6-23 Months Capacity: 8 Structure Size: 11' x 6' Use Zone: 24' x 19' Includes:

- Slide
- Bongos
- Shape Spinners
- Stairs
- Sound Cylinder and Bead Panel
- Arch Climber





AIG031

Age Group: 6-23 Months Capacity: 9 Structure Size: 11' x 8 ½' Use Zone: 24' x 21' Includes:

- Slide
- Bongos
- Spin and Find
- Stairs
- Texture Panel
- Texture Climber





TFR0520XX

Age Group: 6-23 Months Capacity: 5 Structure Size: 8' x 6' Includes:

- Stairs
- Slide
- Bubble Window
- Texture Panel
- Climber

TFR0533XX

Age Group: 6-23 Months Capacity: 10 Structure Size: 12' x 8' Includes:

- Phase One
- Bridge
- Climber
- Stairs
- Activity Panels



TFR0518XX

Age Group: 6-23 Months Capacity: 15 Structure Size: 14' x 15' Includes:

- Phase Two
- Crawl Tube
- Slide
- Activity Panels



Discovery Centers®

These units offer standards-based developmental and educational activities. They are easy to assemble and come with a 10-year limited warranty on upright posts and a 5-year limited warranty on plastic. Colors are shown. Mounting options available are ground spike or anchor bolt. Inquire about part numbers for each.

Discovery Center 2

Structure: Inquire for part number

Age Group: 2-5 Years **Use Zone:** 22' x 27'





Discovery Center 4
Structure: Inquire for part number

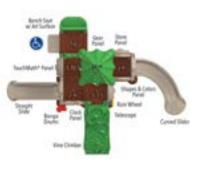
Age Group: 2-5 Years **Use Zone:** 27' x 28'





Discovery Center 5 **Structure:** Inquire for part number Age Group: 2-5 Years **Use Zone:** 28′ x 31′





MODEL	AGES	CAPACITY	USE ZONE	FALL HEIGHT	MOUNTING
Discovery Center 2	2-5	10-15	22' x 27'	3′ 1.5″	Ground Spike or Anchor Bolt
Discovery Center 4	2-5	15-20	27' x 28'	3′ 1.5″	Ground Spike or Anchor Bolt
Discovery Center 5	2-5	20-25	28' x 31'	3′ 9″	Ground Spike or Anchor Bolt

Seedling

Structure: Inquire for part number **Age Group:** 6-23 Months

Use Zone: 13' 7" x 13' 5"



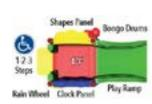


Super Sprout

Structure: Inquire for part number Age Group: 6-23 Months

Use Zone: 14' 2" × 10' 5" Meets ASTM F1487 Standards



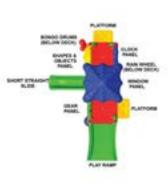


Sapling

Structure: Inquire for part number Age Group: 6-23 Months

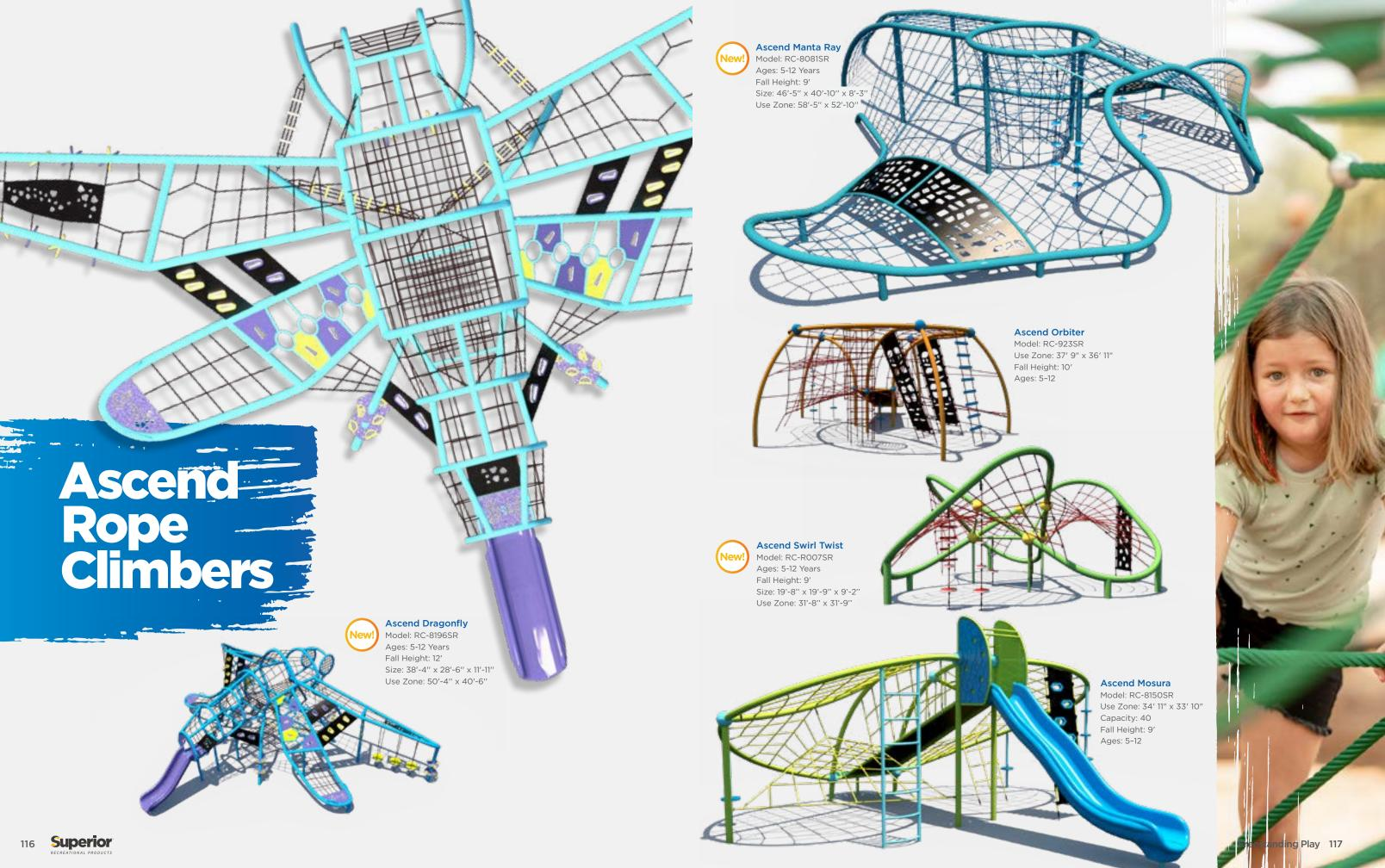
Use Zone: 14′ 5″ x 19′ 6″

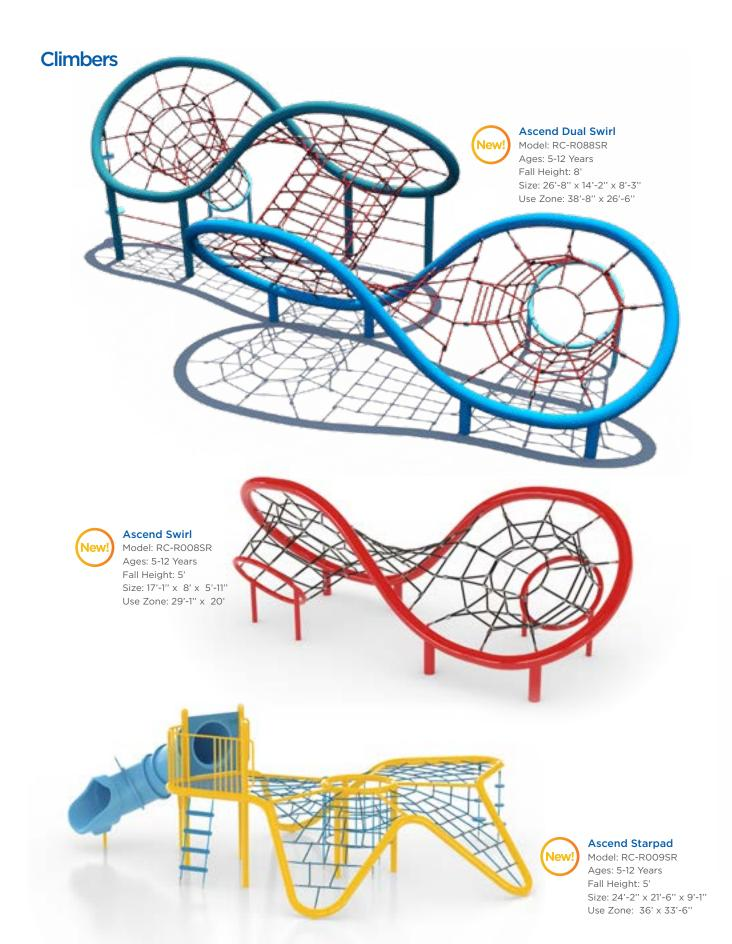





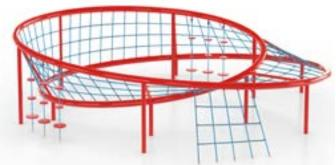
MODEL	AGES	CAPACITY	USE ZONE	FALL HEIGHT	MOUNTING
Seedling	6-23 Months	8-10	13′ 7″ × 13′ 5″	1′ 10′′	Ground Spike or Anchor Bolt
Super Sprout	6-23 Months	6-8	14′ 2″ × 10′ 5″	1′ 3″	Ground Spike or Anchor Bolt
Sapling	6-23 Months	15-25	14′ 5″ × 19′ 6″	1′ 10″	Ground Spike or Anchor Bolt














Ascend Cyclone Twist

Model: RC-R004SR Ages: 5-12 Years Fall Height: 6' Size: 23'-11" x 23'-6" x 6'-5" Use Zone: 35'-11" x 35'-6"



Ascend Cyclone

Model: RC-8064SR Ages: 5-12 Years Fall Height: 9' Size: 22'-3" x 22'-3" x 8'-9" Use Zone: 34'-3" x 34'-3"



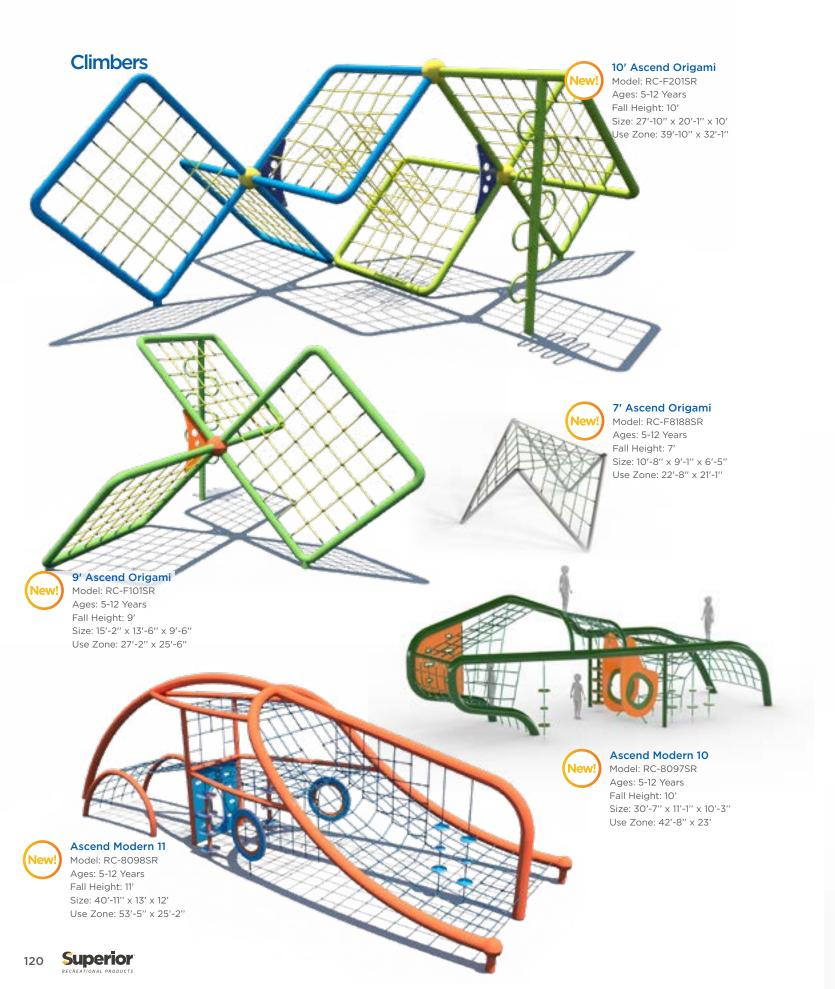


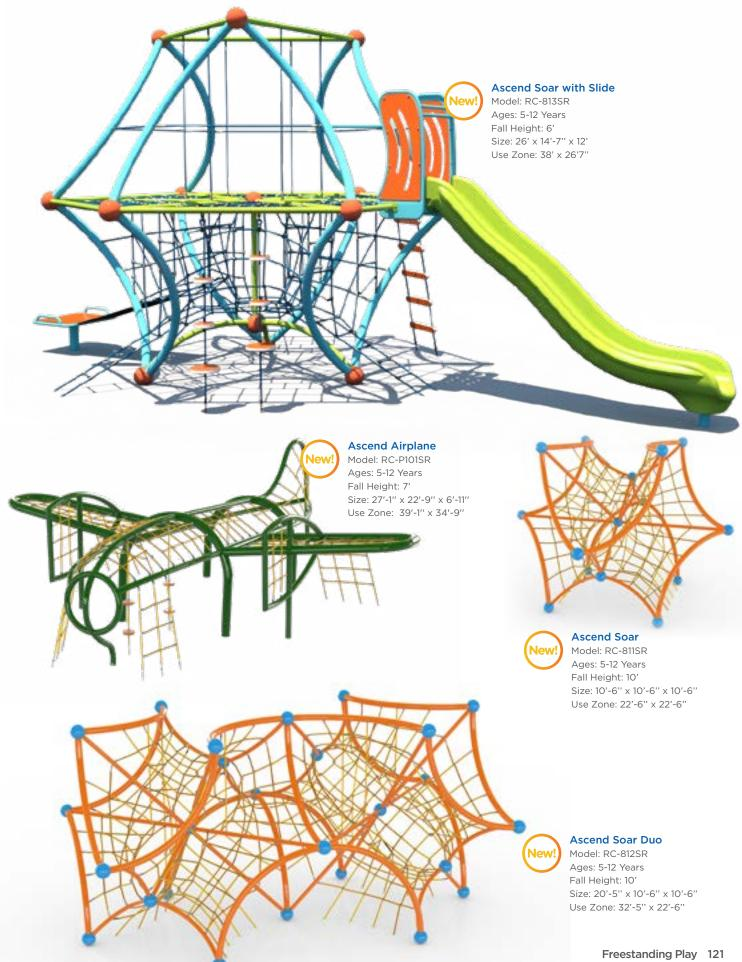
Ascend Wave Track

Model: RC-8186SR Ages: 5-12 Years Fall Height: 8' Size: 30'-8" x 25'-10" x 7'-10" Use Zone: 42'-8" x 37'-10"



Use Zone: 41'-5" x 37'-5"







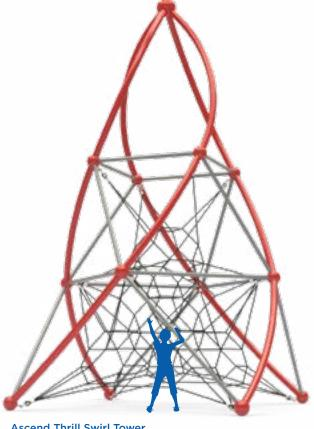




Ascend Thrill Tower

Model: RC-X2SR Use Zone: 23' 3" x 22' 11" Fall Height: 10' Ages: 5-12

Thrill Tower with Slide Also Available RC-X2S1TSR




Ascend Thrill Swirl Tower

Model: RC-1701-SR Use Zone: 24' x 24' Fall Height: 9' Ages: 5-12

Swirl Thrill **Tower with Slide** Also Available RC-1702T-SR






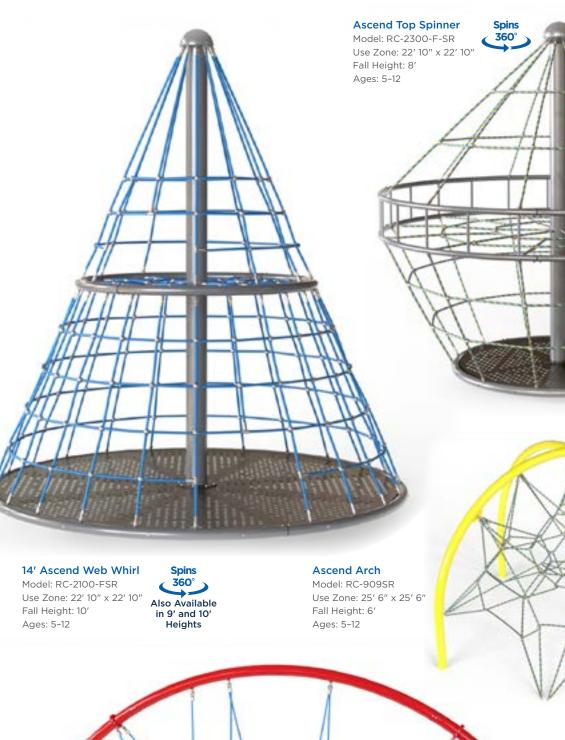


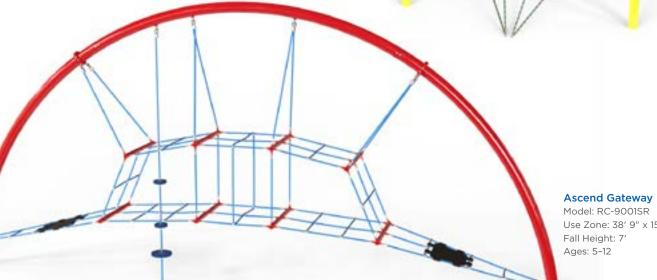
Fall Height: 9' Ages: 5-12











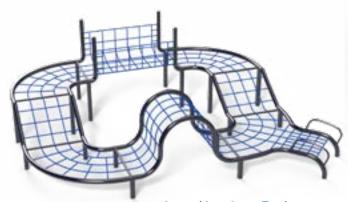
Use Zone: 38' 9" x 15' 2"





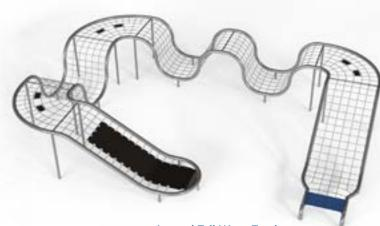
Ascend Tall Loop Track

Model: RC-R003SR Use Zone: 40' 10" x 40' 10" Fall Height: 8' Ages: 5-12



Ascend Low Loop Track

Model: RC-M001-1SR Use Zone: 31' 3" x 28' 1" Fall Height: 5' Ages: 5-12



Use Zone: 41' 10" x 35' 1"

Fall Height: 5'

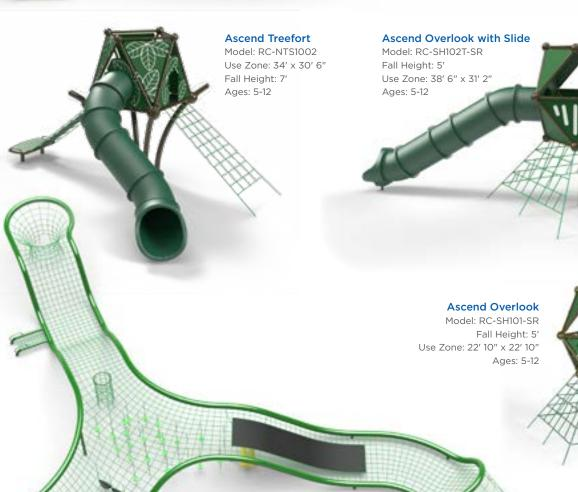
Ages: 5-12

Ascend Tall Wave Track Model: RC-R001SR

Use Zone: 53' 1" x 40' 10" Fall Height: 7'







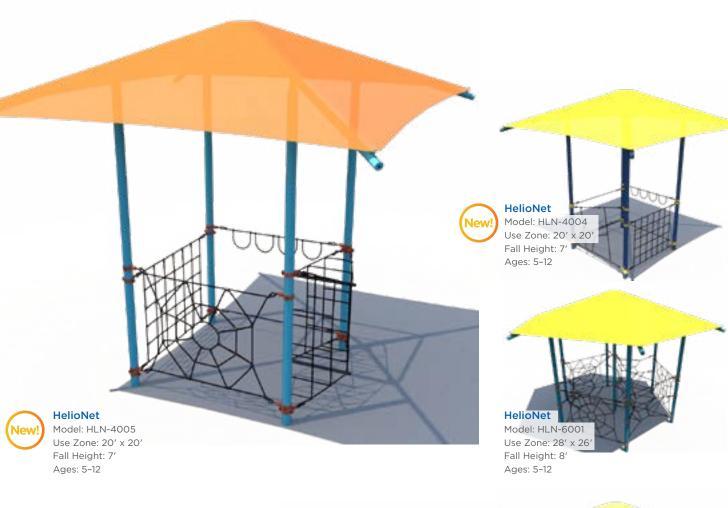
Ascend Wave Train Model: RC-1515-SR

Use Zone: 96' 3" X 84' 9"

Fall Height: 8' Ages: 5-12

Ages: 5-12














Climbers







Hump

Mole Hill

Height: 6'

Ages: 5-12

Model: 87000010XX

Use Zone: 26' x 26'

Model: 87000020XX Use Zone: 24' x 24' Height: 2' Ages: 5-12

Tri-Pent

Height: 4'

Ages: 5-12

Model: 87000023XX

Use Zone: 21' x 21'



Half Arch Model: 87000014XX

Use Zone: 26' x 20' Height: 5' Ages: 5-12



Height: 6'

Mini Half Dome

Model: 87000026XX Use Zone: 20' x 18' Ages: 5-12



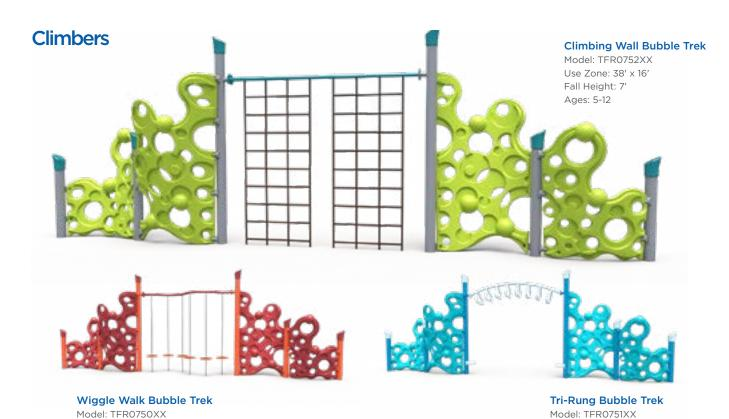
Mini Arch Model: 87000011XX

Use Zone: 20' x 17' Height: 4' Ages: 5-12



Half Dome

Model: 87000024XX Use Zone: 27' x 20' Height: 10' Ages: 5-12



Use Zone: 38' x 16'


Fall Height: 7'

Ages: 5-12

Bubble Storm Climber


Model: EFR0160XX Use Zone: 22' x 22' Ages: 5-12





8-Section Bubble Wall Circle

Model: EFR0070XX Use Zone: 26' x 26' Ages: 5-12



4-Section Bubble Wall

Model: EFR0068XX Use Zone: 14' x 30' Ages: 5-12



Use Zone: 38' x 16'

Fall Height: 7'

Ages: 5-12

4-Section Short Bubble Wall

Model: EFR0158XX Use Zone: 14' x 30' Ages: 2-5







Fire Station Climber

Model: TFR05580XX Use Zone: 26' x 26' Ages: 5-12



Moon Crater

Model: TFR0655XX Use Zone: 21' x 21' Height: 4 ½' Ages: 2-12 Only available in Colors Shown



Parallel Bars

Model: 90000001XX Ages: 2-5, 5-12

Climbers













Lateral Rock Wall Model: RECF0043XX Use Zone: 21' x 13' Ages: 5-12



Chain Climbing Wall Use Zone: 20' x 12' Ages: 5-12

3.5" Post Model: 90007103XX

5" Post Model: 90007003XX



Vertical Spider Net Climber

Model: EFR0103XX Use Zone: 21' x 12' Fall Height: 9' Ages: 5-12



Hex Net Climber

Model: EFR0109XX Fall Height: 4' Use Zone: 20' x 19' Ages: 5-12



SISTEM:

Sensory, Interactive, Science, Technology, Engineering, Math

- · All ages
- No use zone requirements
- 74" wide x 6" deep
- 1 frame design features two activity panels

STEM-0004

Size: 74" Wide x 6" Deep Ages: 2-5, 5-12

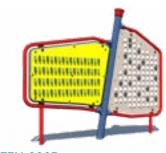


STEM-0001 Size: 74" Wide x 6" Deep

Ages: 2-5, 5-12



STEM-0002 Size: 74" Wide x 6" Deep Ages: 2-5, 5-12



STEM-0003 Size: 74" Wide x 6" Deep Ages: 2-5, 5-12



STEM-0005 Size: 74" Wide x 6" Deep Ages: 2-5, 5-12



STEM-0006 Size: 74" Wide x 6" Deep Ages: 2-5, 5-12



STEM-0007 Size: 74" Wide x 6" Deep Ages: 2-5, 5-12



Size: 74" Wide x 6" Deep Ages: 2-5, 5-12



STEM-0009 Size: 74" Wide x 6" Deep Ages: 2-5, 5-12



STEM-0010 Size: 74" Wide x 6" Deep Ages: 2-5, 5-12



STEM-0011 Size: 74" Wide x 6" Deep Ages: 2-5, 5-12



STEM-0012 Size: 74" Wide x 6" Deep Ages: 2-5, 5-12

Overhead Ladders







Trapeze Ring Model: AFR0098XX Use Zone: 16' x 21' Ages: 5-12

Over Under Model: AFR0165XX Use Zone: 21' x 18' Ages: 5-12

10' Track Glide

Model: AFR0118XX Use Zone: 16' x 21' Ages: 5-12

Three Wheel Swinger

Model: AFR0116XX Use Zone: 16' x 21' Ages: 5-12

360° Orbital Ladder

Model: EFR0072XX Use Zone: 23' x 21' Ages: 5-12



Loop Rung

Model: AFR0104XX Use Zone: 16' x 21' Ages: 5-12



Wavy Rung

Model: AFR0114XX Use Zone: 16' x 21' Ages: 5-12



ADA Horizontal Ladder Jr. Horizontal Ladder

Model: TFR16928XX Use Zone: 23' x 16' Ages: 5-12



Model: 90009000XX Use Zone: 24' x 15' Ages: 5-12



Chin Bar

Ages: 5-12 **1 Bar:** AFR0039XX 2 Bars: AFR0122XX 3 Bars: AFR0124XX





Single & Double Turn Slide

Left Config.: 4' Deck Height Right Config.: 3' to 5' Deck Heights Ages: 2-5, 5-12

5 , .		
Deck Height	Curves To	Item Number
3′	Right	AFR0273XX
4′	Left	AFR0276XX
4	Right	AFR0277XX
	Right	AFR0280XX
5′	Right Turn Double	AFR0281XX





Single Straight Slide

Decks: 3' to 8' Ages: 2-5, 5-12

Deck Height	Item Number
3′	AFR0271XX
4′	AFR0274XX
5′	AFR0278XX
6′	AFR0282XX
8′	AFR0284XX



Single Stainless Steel Slide

Decks: 3' to 8' Ages: 2-5, 5-12

Deck Height	Item Number
3′	AFR0285XX
4′	AFR0286XX
5′	AFR0287XX
6′	AFR0288XX
8′	AFR0289XX



Double Stainless Steel Slide

Decks: 3' to 8' Ages: 2-5, 5-12

Deck Height	Item Number
3′	AFR0290XX
4′	AFR0291XX
5′	AFR0292XX
6′	AFR0293XX
8′	AFR0294XX

Motion Motion





















4-Seat See-Saw Model: TFR0684XX Use Zone: 21' x 14' Ages: 2-5, 5-12



Surf Rider Model: 90018002XX Use Zone: 14' x 17' Ages: 5-12



Hurricane Spinner Model: TFR16610XX Use Zone: 18' x 18' Ages: 5-12



Spin About Model: TFR08714XX Use Zone: 14' x 14' Ages: 5-12



Gravity Bowl Model: PLD0005XX Use Zone: 14' 9" x 14' 9" Ages: 2-12



Aero Whirl Model: PLD0007XX Use Zone: 23' x 23' Ages: 5-12



Use Zone: 9'+ Radius Recommended

Spinner Model: PLD0004XX Use Zone: 14' x 14' Ages: 2-12

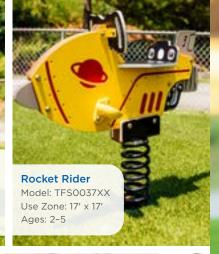


Rota Rock Model: PLD0011XX Use Zone: 18' x 18' Ages: 5-12


Motion Motion


























Motorcycle Rider Use Zone: 17' x 17'

Ages: 2-5 1 Seat: TFS0025XX 2 Seat: TFS0023XX



Use Zone: 17' x 17' Ages: 2-12

Freddie the Frog Rider Model: 90018202XX Use Zone: 17' x 17'

Ages: 2-12

Pig Rider Model: TFS0027XX Use Zone: 17' x 17' Ages: 12-23 Months, 2-5



Alligator Rider Model: TFR0510XX Use Zone: 17' x 17' Ages: 2-5



Jet Rider Model: TFS0046XX Use Zone: 17' x 17' Ages: 2-5

Turtle Rider Model: TFS0048XX Use Zone: 17' x 17' Ages: 2-5, 5-12



Bear Rider

Model: TFS0020XX Use Zone: 17' x 17' Ages: 12-23 Months, 2-5



Stegosaurus Rider

Model: TFS0032XX Use Zone: 17' x 17' Ages: 12-23 Months, 2-5



Lion Rider Model: TFS0028XX Use Zone: 17' x 17' Ages: 12-23 Months, 2-5



Ages: 2-5

Shuttle Rider

Model: TFS0047XX

Use Zone: 17' x 17'









Swing Frames & Zip Line

Single Post Swing Frames

Constructed from 5" (without shade) or 6%" (with shade) diameter steel, these frames feature an 8' height and are available with or without shade. Version with shade is IPEMA Certified and ASTM F1487-17 Compliant.

Without Shade

Bays	Item Number	Use Zone
1	TFR0622XX	24' x 32'
2	TFR0623XX	36′ x 32′
3	TFR0624XX	47' x 32'
4	TFR0625XX	59′ x 32′
Add-A-Bay	TFR0627XX	Add 11' x 32'

With Standard Shade

Bays	Item Number	Use Zone
1	RSW23516G	24' x 32'
2	RSW3516G	36' x 32'
3	RSW46516G	47' x 32'
4	RSW5816G	58′ x 32′



Add-On Cantilever Swing

Our Cantilever Swing is an add-on swing option for our Single Post Swing Frame Without Shade. Product includes a bucket seat, fittings, and a horizontal arm.

Ages 6-23 MonthsAges 24-47 MonthsModel: EFR0150XXModel: EFR0148XX

Arch Swing Frame For Traditional Swing Seats

Post Size	Bays	Item Number	Use Zone
	1	TFR3501XX	24' x 32'
	2	TFR3502XX	36′ x 32′
3.5"	3	TFR3503XX	48′ x 32′
	4	TFR3504XX	58′ x 32′
	Add-A-Bay	TFR3500XX	Add 11' x 32'
	1	EFR0116XX	24′ x 32′
	2	EFR0117XX	36′ x 32′
5"	3	EFR0118XX	48′ x 32′
	4	EFR0119XX	58′ x 32′
	Add-A-Bay	EFR0120XX	Add 11' x 32'

For Tire Swings

Our tire swing frame is made from 5" steel tubing.

Bays	Item Number	Use Zone
1	90015991XX	22' x 28'
2	90015992XX	22' x 44'
3	90015993XX	22' x 59'
4	90015994XX	22' x 74'
Add-A-Bay	90945900XX	Add 11' x 22'

Standard Swing Frames

Constructed from 2 $\frac{3}{8}$ " galvanized steel tubing with cast aluminum junctions, these swing frames feature an 8' or 10' height. The part numbers below are for galvanized frames. To order a powder coated frame for an upcharge, replace "XX" with "PC" in the part number.

Bi-Pod

Available in an 8' height only.

Bays	Item Number	Use Zone	
1	90015401XX	25' x 32'	_
2	90015402XX	36′ x 32′	
3	90015403XX	47' x 32'	
Add-A-Bay	90915400XX	Add 11' x 32'	

Tri-Pod

Heigh	t Bays	Item Number	Use Zone
	1	90015301XX	33' x 32'
8′	2	90015302XX	45′ x 32′
0	3	90015303XX	56′ x 32′
	Add-A-Bay	90015300XX	33' x 32'
	1	90015311XX	36′ x 40′
10′	2	90015312XX	47' x 40'
10	3	90015313XX	58′ x 40′
	Add-A-Bay	90015391XX	Add 11' x 32'

Inclusive Team Swing

Frame	Standard	Add-A-Bay
3.5"	PLD0018XX	PLD0019XX
5"	PLD0021XX	PLD0022XX

Zip Line

Ages: 5-12

75' Length 100' Length

Model: EFR0132XX Model: EFR0128XX
Use Zone: 105' x 22' Use Zone: 128' x 22'









Swing Seats & Accessories



See Me Swing

The See Me Swing is designed to allow adult and child to swing while face to face.

Ages 6-23 Months Model: TFR0660XX Bucket Seat Only Available in Black

Ages 24-47 Months Model: TFR0662XX



Belt Seats

Our molded belt seats feature galvanized triangle hardware and high carbon steel spring inserts to resist vandalism. Available in red, yellow, green, blue, black, and tan. Galvanized or yellow PVC coated chain is available. Sold as a set of two.

Chain Type	Chain Link	Item Number
Galvanized	8′	90015108XX
	10′	90015110XX
Yellow PVC	8′	90015208XX
	10′	90015210XX



Bucket Seats

Our full bucket seats feature high backs and full stainless steel inserts. These seats are available as for ages 24-47 months with 54" chains in red, yellow, green, blue, or black. Sold as a set of two.

Chain Type	Item Number
Galvanized	90015130XX
Yellow PVC	90015230XX



Tire Swing Seats

Our Tire Swing Seat includes one tire and all galvanized chains and hardware. Order one item number per bay. Tires are made from durable, black roto-molded plastic. Model: TFR0612XX

New! **Inclusive Swing Seat**



Our patent-pending Inclusive Swing Seat includes two swing seats and all chains and hardware. Ages: 5-12 Model: TFR0768XX



Beveled Swing

40" x 40" x 1 ½" Model: WM-05



Spinner Mat

8' Octagon 6" Inch Center Hole Model: TFR0718XX





Soccer Goals Set

Model: 60019202XX Ages: 2-12 Dimensions: 12' x 6' Height Includes Two Goals with Nets Replacement Nets MSC-1585XX




Tether Ball

Model: 60019301XX Ages: 2-12 Replacement Ball with Cord 60019311XX

Nature-Inspired Play

Nature-Inspired Play & Balance

















Play Spheres











Half Play Spheres

Balance Beam

Ages: 2-5, 5-12 (Depending on Installation Height)

	Style	Length	Use Zone	Item Number
-	Zig-Zag	9.75′	15′ x 22′	90021016XX
Ctua	Ctualabt	6′	13′ x 18′	90021006XX
	Straight	8′	13' x 20'	90021008XX






Number of Pads	Use Zone	Item Number	
1	N/A	TFR14881XX	
3	15' x 12'	90021200XX	
5	15′ x 18′	90021100XX	

Musical Play


















Musical Play



Solo with Aluminum Keys Model: TFR0745XX Includes In-Ground Mount Kit

Harp

Model: MRAY-IG-SRP

Includes Surface/In-Ground Mount



Solo with Fiberglass Keys

Includes In-Ground Mount Kit

Model: TFR0746XX

Melody Model: HRP-IG-SRP Model: MELD-#-REC-SRP Includes Surface/In-Ground Mount In-Ground or Surface Mount



Imbarimba Pegasus Model: IMBA-#-REC-SRP Model: PEG-#-REC-SRP In-Ground or Surface Mount In-Ground or Surface Mount



Rhythm Model: RHYT-#-REC-SRP In-Ground or Surface Mount



Composer Model: TFR0748XX Includes In-Ground Mount Kit



Additional Mallets Sold Separately

Inclusive Mallets Also Available

Model: TFR0747XX Includes In-Ground Mount Kit



Calypso Model: CPSO-#-IG-SRP Green (G) or Gray (S) Posts



Model: SWRL-#-REC-SRP In-Ground or Surface Mount



Griffin Model: GRIF-#-REC-SRP In-Ground or Surface Mount



Pagoda Bells Model: PBEL-IG-REC-SRP Includes In-Ground Mount



Single Post Bongos Model: RECF0155XX In-Ground Mount



Caterpillar Model: CATR-#-SRP In-Ground or Surface Mount

Dramatic Play





Includes: Freestanding Gas Station Facade, Freestanding Store Front, a pair of Talk Tubes, and three Traffic Signs

Rubber track and Ground Level Arch Bridge not included.



Trike Shed Model: RECF0081XX



Model: 90000004XX Ages: 2-5, 5-12



Standard Gas Station Facade Ground Level Arch Bridge Model: AFR0008XX Ages: 2-12

Talk Tube Ages: 2-5, 5-12 Mount: In-ground 3.5" Post: TFR04700XX 5" Post: TFR04699XX

Traffic Signs



Railroad Crossing Model: TFR12150XX Size: 24" x 24"



Traffic Light Model: TFR16072XX Size: 10" x 32"



Model: TFR08297XX Size: 24" x 24"



Model: TFR09022XX Size: 241/4" x 241/4"



No Parking Model: TFR12151XX Size: 20" x 24"

Dramatic Play











School Bus Spring Mounted: 46515* Post Mounted: 49221 Ages: 2-5 *Use Zone: 20' x 16'



Lifeguard Vehicle Model: TFR0653XX Ages: 2-12 Clearance Zone: 17' x 13'




Ambulance Spring Mounted: 46520 Post Mounted: 47507 Ages: 2-5 Use Zone: 20' x 16'




Off-Road Truck Model: 49222 Ages: 2-5 Clearance Zone: 16' x 11'

What's the difference between a use zone and a clearance zone? A use, or safety, zone is the amount of required clear space around play equipment. A clearance zone is the suggested amount of clear space when no use zone is required.









Vertical Ladder







3' to 8' Decks

Ages: 2-5, 5-12





4' and 6' Decks Left and Right Config. Ages: 2-5, 5-12



Tri Membrane Climber

4' to 8' Decks

5' Posts

Delta Mountain Climber

3' to 6' Decks

Ages: 2-5, 5-12

Hex Membrane Climber 4' to 8' Decks 5' Posts Ages: 5-12

New



Sail Climber 3' to 8' Decks Ages: 2-5, 5-12



Quick Climber 2' to 8' Decks Ages: 2-5, 5-12



Zipper Climber 3' to 8' Decks Ages: 2-5, 5-12

Tetra Double Climber

3' to 6' Decks

Ages: 2-5, 5-12

Astro Climber

3' to 4' Decks

Ages: 2-12



Tetra Twist Climber

3' to 8' Decks

Ages: 2-5, 5-12

Tree Climber

2' to 8' Decks

Man Hole Climber 2' to 8' Decks Ages: 5-12



Disk Climber Deck Must Be Even or Higher Than Top Disk Ages: 2-5, 5-12

Sliding Pole

2' to 6' Decks

Ages: 5-12



Ribbon Climber 3' to 8' Decks Ages: 5-12



Ring Climber 3' Decks Only Ages: 2-5, 5-12



2' to 5' Decks Ages: 2-5, 5-12

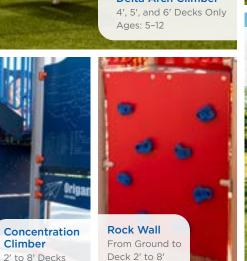


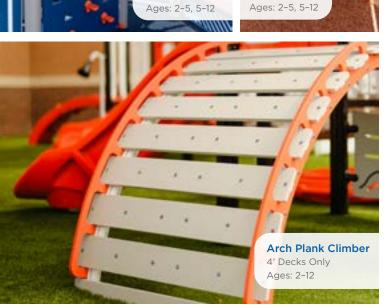
4' to 6' Decks Ages: 2-5, 5-12 Black Netting Only



Climbers **Climbers**







Climber

2' to 8' Decks

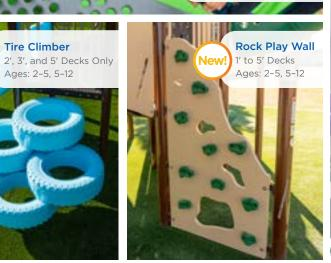









Ages: 2-5, 5-12










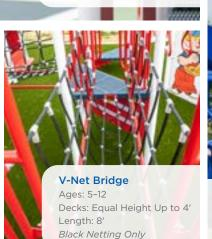


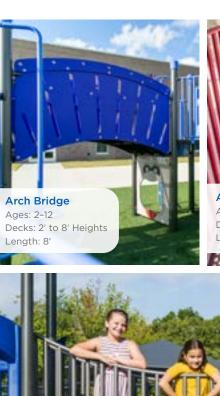


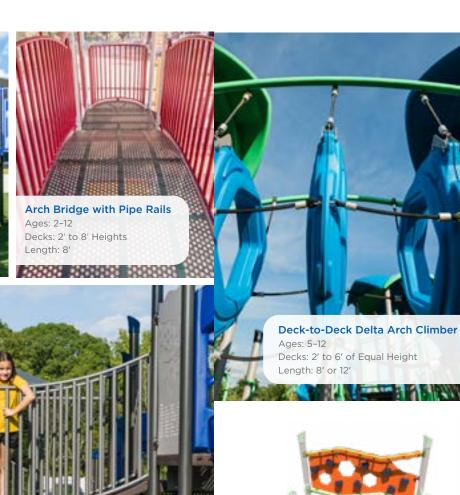


Bridges & Deck Connectors















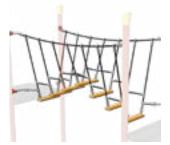
Cargo Net Bridge

Lily Pad Bridge

Decks: 1' to 4' Heights

Ages: 5-12

Ages: 5-12 Decks: Max deck height is 4'. Can have transition decks up to 36". Length: 8' Black Netting Only



Catwalk Net Bridge

Ages: 5-12 Decks: Equal Height Up to 4' Length: 8' Black Netting Only



Suspension Bridge

Decks: 2' to 8' Heights

Ages: 2-12


Vertical Spider Net Bridge

Ages: 5-12 Decks: Up to 4' Black Netting Only




Hex Net Bridge

Ages: 5-12 Decks: Max deck height is 4'. Can have transition decks up to 36". Length: 8' Black Netting Only



Rock Face Traverse Link

Ages: 5-12 Decks: Up to 2' Length: 8'




Inclined 2' Bubble Tunnel

Ages: 2-12 Decks: Unequal Height Length: 4'



Spiral Tetra Deck-to-Deck

Ages: 5-12 Decks: 1' to 4' Heights Length: 8'




Challenge Bridge

Ages: 5-12 Decks: 2' to 2 ½' Heights Length: 8'



Squiggle Walk Bridge

Ages: 5-12 Decks: 1' to 2 ½' Heights Length: 8'



Funnel Bridge with HDPE Barriers

Ages: 2-12 Decks: 2' to 8' Heights Length: 8'




Funnel Bridge with Mesh Barriers

Ages: 2-12 Decks: 2' to 8' Heights Length: 8'

Bridges & Deck Connectors





Chain Link X Climber

Ages: 5-12 Decks: Unequal Height (36" and 48") Length: 11'



90° Bridge

Ages: 2-12 Decks: 2' to 8' Heights











Inclined 2' Bubble Tunnel

Ages: 2-12 Decks: Unequal Height Length: 4'



Arch Bridge Transition

Ages: 2-12 Decks: Unequal Height (1' Elevation) Length: 4'



Circular Space

Straight Crawl Tunnel

4', 6', and 8' Lengths Ages: 2-5, 5-12 Available for 5" Posts with 48" Decks or 3.5" Posts with 46.5" Decks



Inclined Crawl Tunnel

12" and 24" Incline Ages: 2-5, 5-12 Decks: Unequal Height Available for 5" Posts with 48" or 3.5" Posts with 46.5" Decks



Curved Wheel Swinger

Ages: 5-12



Curved Corner Trapeze Ring

Ages: 5-12




Rail Glide

Ages: 5-12



Curved Crawl Tunnel

60°, 90°, and 180° Curve Degrees Ages: 2-5, 5-12 Available for 5" Posts with 48" Decks or 3.5" Posts with 46.5" Decks



Zig-Zag Crawl Tunnel

Left or Right Zig-Zag Ages: 2-5, 5-12 Decks: Equal Height Offset by 24" Available for 5" Posts with 48" Decks or 3.5" Posts with 46.5" Decks

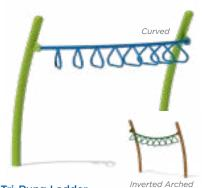


Ages: 2-5, 5-12 Length: 8'

Available for 5" Posts with 48" Decks or 3.5" Posts with 46.5" Decks



Straight, Curved Ages: 5-12



Tri-Rung Ladder

Arched, Inverted Arched, Curved Ages: 5-12



Overhead Events



Tri-Rung Straight, Zig-Zag, Wavy, 90°,

8' or 12' (Straight Only) Length Ages: 5-12



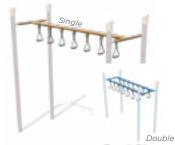
Straight, Zig-Zag, Wavy, 90°, Arched 8' or 12' (Straight Only) Length Ages: 5-12

Offset Straight Rung

14' Length Ages: 5-12

Track Glide

10' or 12' Length Ages: 5-12



Single & Double Trapeze Ring

Straight and 90° (Single Only) 8' Length Ages: 5-12



Single & Double Arched Trapeze Ring

12' Length Ages: 5-12



Single & Double Parallel Bar

8' Length Ages: 5-12



Loop Rung

Straight, 90° 8' Length Ages: 5-12



270° Circle Ring

Ages: 5-12



Wavy Deep Rung

8' Length Ages: 5-12



360° Orbital

8' Length Ages: 5-12



8' Length Ages: 5-12



Over Under

8' Length Ages: 5-12

Slides















Slides

Curve Slide

Left Config.: 4' Deck Height Right Config.: 4' & 5' Deck Heights Ages: 2-5, 5-12 5' Double Curve Slide Also Available

Tri-Chute Slide

4' to 8' Deck Heights Multiple Configs. Ages: 2-5, 5-12

Spiral Chute Slide

8' Deck Height Ages: 5-12

Snake Chute Slide

6' to 8' Deck Heights Left and Right Config. Ages: 5-12

Double Entry Chute Slide

4' to 8' Deck Heights Multiple Configs. Ages: 2-5, 5-12



Over & Under Chute Slide

8' Deck Height Multiple Configs. Ages: 5-12

Straight Tube Slide

2' to 8' Deck Heights Ages: 2-5, 5-12

2' to 8' Deck Heights Left and Right Configs. Ages: 2-5, 5-12

Available for 5" Posts with 48" Decks or 3.5" Posts with 46.5" Decks

Zig-Zag Tube Slide 90° Turn Tube Slide

4' to 8' Deck Heights Left and Right Configs. Ages: 2-5, 5-12

Available for 5" Posts with 48" Decks or 3.5" Posts with 46.5" Decks

Tube-to-Chute Slide

8' to 14' Deck Heights Left and Right Configs. Ages: 2-5, 5-12



Triple Bedway Slide

Decks: 5' Ages: 2-12

Roller Slide 5' Deck Height

Ages: 2-12

Single Stainless Steel Slide

Decks: 3' to 8' Ages: 2-5, 5-12

Double Stainless Steel Slide

Decks: 3' to 8' Ages: 2-5, 5-12

Activity Panels

















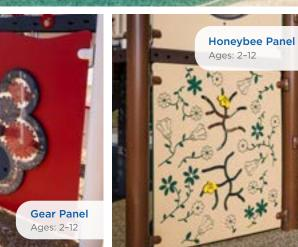


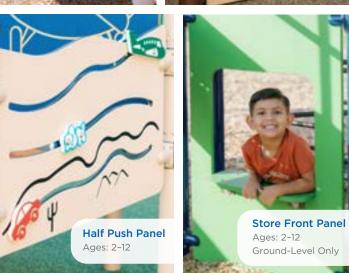




Activity Panels





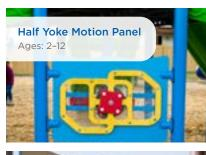
















Tri-Yoke Panel Ages: 2-12



Bubble Panel Ages: 2-12



Animal Maze Panel Ages: 5-12



Race Car Panel Ages: 2-12




Ages: 2-12



Starburst Panel Ages: 2-12



Window Panel Ages: 2-5 Ages: 2-12 Ground-Level Recommended Ground-Level Only



Crawl Through Panel Driving Panel Ages: 2-12



Geo Panel Ages: 2-5



Alpha Panel Ages: 2-5





English to Spanish Panel State Panel Ages: 2-12 Ages: 2-12 Available for All States



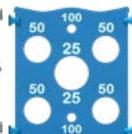
Puppet Ages: 2-12



Toucan Panel Ages: 2-12



Butterfly Panel Ages: 2-12



Ball Toss Panel Ages: 2-12 Ground-Level Only



Spaceship Panel Back Ages: 2-12



Half Gear Panel Ages: 2-12 Ground-Level Only



Iris Panel Ages: 2-12

Activity Panels













Frog Tile Ages: 2-12

Solar Explorer Fish Tile Ages: 2-12

Ages: 2-12

Butterfly Tile Pond Explorer Ages: 2-12







Ages: 2-12



Flower Explorer Ages: 2-12

Spider Explorer Ages: 2-12

Kaleidoscope Ages: 2-12

4 In A Row Ages: 2-12



Alien Maze Panel Ages: 2-5



Fire Truck Engine Panel Jump Panel Ages: 2-12



Ages: 5-12 For a 36" Deck Height



Monkey Panel Ages: 2-12



Snake Panel Ages: 2-12



Wonders of The World Finger Maze Panel Ages: 5-12



Pipe Wall Ages: 2-12 With or Without Wheel




Pirate Hide & Seek Ages: 2-12 5 Panel Set





Ages: 2-12 4 Panel Set



Din-O-Find Hide & Seek Transportation Hide & Seek Ages: 2-12


5 Panel Set

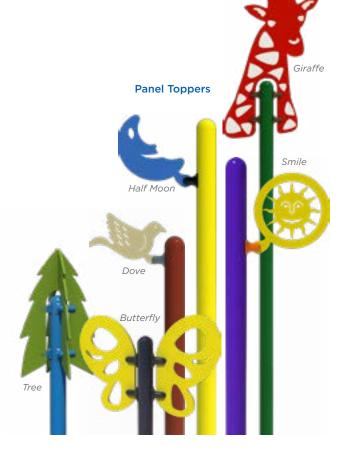


Integrated Duo Ages: 2-12 Ground-Level Only



Panel Accessories & Decks












Half Hex Deck For 3.5" and 5" posts



Not for 46.5" openings

Steering Wheel


Includes Gate or Gate and




Sun Deck For 3.5" and 5" posts



Rectangle Deck Available for 3.5" posts




Hex Deck For 3.5" and 5" posts



Square Deck For 3.5" and 5" posts



Triangle Deck For 3.5" and 5" posts



Transition Deck For 3.5" and 5" posts



Tower Deck For 5" posts



Hex Center Access Climb Deck For 5" posts

Ramps & Stairs




Sensory Ramp

Available for 5" Posts Only 4' x 12'

Available Activities:

- Duo Musical Instrument
- Solo Musical Instrument
- Ball Maze
- Kaleidoscope
- Pond & Flower Explorer
- Frog Slide Tile
- 4 in a Row



ADA Ramp with Handrails

Available for 5" Posts Only 6' or 12' Length Single or Double Width Available



ADA Ramp with Barriers

Available for 5" Posts Only 6' or 12' Length Single or Double Width Available



Traverse Ramp

Available for 5" posts 6' or 12' length Single Width Available



ADA Transition Station

3' and 4' Deck Heights Left and Right Configs.



Ground-to-Deck Stairs 2' to 6' and 8' Deck


Heights

12" to 16" Deck Heights Available With or Without Handles

Single Step



Deck-to-Deck ADA **Transition Stair** 12", 16", 24", 32", or 36" Elevation Change



Deck-to-Deck **Transition Stair** 21" and 33" Incline

Roofs







Shingle Square Roof For Square and Rectangle Decks



Ridge Square Roof For Square and Rectangle Decks



Shingle Gable Roof For Square and Rectangle Decks



Ridge Gable Roof For Square and Rectangle Decks



Shingle Hexagon Roof For Hexagon Decks



For Square Decks



Side Accent Color Panel Available For Octagon Decks



Octagon Metal Roof



Modular Shades









Square Shade

- For Square Decks12' Size
- Glide Elbow™ Fabric Release



Hexagon Shade

- Varying SizesFor 5" Diameter PostsGlide Elbow™ Fabric Release



Rectangle Shade

- For Rectangle Decks
 Multiple Sizes
 For 3.5" Diameter Posts
 Glide Elbow™ Fabric Release



Octagon Shade

- For Triangle Decks Forming an Octagon

- 14' 4" Size For 5" Diameter Posts Glide Elbow™ Fabric Release



Quad Sail Shade

- For Square DecksMultiple SizesGlide Elbow™ Fabric Release



Crescent Shade

• 7' 4" x 5' 3" Size



Crossover Sail Shade

- For Square Decks 14' x 14' For 5" Diameter Posts Glide Elbow™ Fabric Release



- For Square Decks 15' x 15' For 5" Diameter Posts Glide Elbow™ Fabric Release







Safety Surfacing Types

Unitary Options

Poured In Place (PIP)

Bonded Rubber

Rubber Tiles

- Looks like natural grass

Loose Fill Options

Loose Fill Rubber

- High wear resistance

Engineered Wood Fiber

- Economical initial cost
- Specifically for playgrounds
- Use of wear mats recommended













12" Landscape Timber

Order These If You're Purchasing a Steel Playground These steel playground kit options include one timber and stake(s).

The 4' option includes 1 stake and the 6' option includes two stakes.

Length	Item Number
4'	90022004XX
6′	90022006XX
Border Cap	BMP-0002XX

Order These If You're Purchasing a Recycled Playground

Each item must be purchased separately.

Length	Item Number
4′	LT-4
6′	LT-6
Border Cap	BMP-0002XX
Timber Stake	LTH

4' x 8" Landscape Timber



Order This If You're Purchasing a Steel Playground

Model: TFR0634XX Includes Timber and Timber Stake

Order These If You're Purchasing a Recycled Playground Timber Model: LT-4-8 Stake Model: LTH

ADA Accessible Ramp System

Our ADA ramp systems allow for easier transitions into your timber-bordered play environment. Designed for timbers that are 12" high.



Order These If You're Purchasing a Steel Playground

	Item Number	Also Includes
Full		9 Stakes, 2 End Caps
Half	TFR0591XX	6 Stakes, 2 End Caps

Order These If You're Purchasing a Recycled Playground

	Item Number	Also Includes
Full		 9 Stakes, 2 End Caps
Half		6 Stakes, 2 End Caps

Age Safety Signs

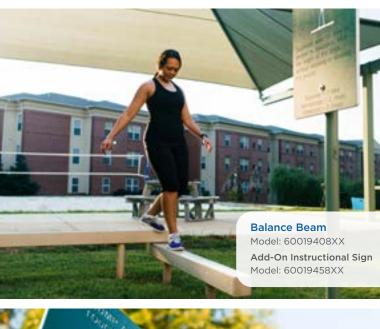
23 ½" x 15 ½" 2-5: TFR19771XX 2-12: TFR19772XX 5-12: TFR19773XX

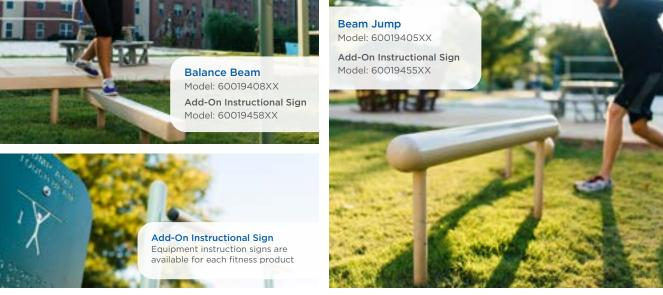





Fitness Equipment















Spring Up Bars Model: 60019410XX Add-On Instructional Sign Model: 60019460XX



Pull-Up and Dip Station Model: AFT14031XX Add-On Instructional Sign Model: TFR0588XX In-Ground Kit Required:

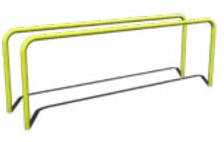
FIT14050XX



Jump Touch Beam Model: 60019406XX Add-On Instructional Sign Model: 60019456XX

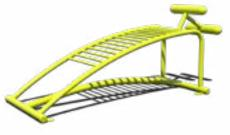


Stretching Post Model: 60019404XX Add-On Instructional Sign Model: 60019454XX



Parallel Bars Model: 60019401XX Add-On Instructional Sign

Model: 60019451XX



Model: AFT13972XX Add-On Instructional Sign Model: 60019457XX In-Ground Kit Required: FIT14050XX

Sit-Up Bench



equipment seen here, plus three signs that have instructions for each piece of equipment. Model: 60019400XX

Fitness Course


Our 10 Station Fitness Course includes all the

- Vertical Ladder
- Beam Jump
- Stretching Post
- Jump Touch Beam
- Parallel Bars
- Sit-Up Bench
- Spring Up Bars
- Horizontal Ladder
- Pull Up and Chin Up Bars Balance Beam
 - 3 Large Instructional Signs

Fitness Equipment







Instructional Sign with Post & **Instructional Sticker**



Plyometric Box

Ages: 13+ Instructional Sign Included Heights Available:

6" Model: UP172 **12**" Model: UP173

18" Model: UP174 **24"** Model: UP175



Horizontal Chin-Up Station

Model: UP183 Ages: 13+

Instructional Sign Included



Balance Plank Station

Model: UP176 Ages: 13+

Instructional Sign Included



Ages: 13+





Push-Up Station

Model: UP224 Ages: 13+





Leg Press

Ages: 13+

Instructional Sticker Included



Lat Pull Down

Ages: 13+

Instructional Sticker Included Surface UP165SM In-Ground UP165S



Accessible Lat Pull Down

Ages: 13+ Instructional Sticker Included

Surface UP180SM In-Ground UP180S



Accessible ADA Chest Press

Ages: 13+ Instructional Sticker Included Surface UP179SM In-Ground UP179S



Sit-Up/Back Extension

Ages: 13+ Instructional Sticker Included Surface UP168SM In-Ground UP168S



Recumbent Cycle

Ages: 13+ Instructional Sticker Included Surface UP215SM In-Ground UP215S



Hand Cycle Ages: 13+

Instructional Sticker Included Surface UP216SM In-Ground UP216S



Accessible ADA Hand Cycle Ages: 13+

Instructional Sticker Included Surface UP217SM In-Ground UP217S



Energy and Strength Wheels Ages: 13+

Instructional Sticker Included Surface UP191SM In-Ground UP191S



Skill Trainer

Model: UP354 Ages: 13+

Instructional Sticker Included



Assisted Balance Walk

Model: UP352 Ages: 13+

Instructional Sign Included



Assisted Step Trainer

Model: UP353 Ages: 13+

Instructional Sign Included



Assisted Step Around

Model: UP355 Ages: 13+

Instructional Sticker Included



Assisted Functional Trainer

Model: UP351 Ages: 13+

Instructional Sign Included

Dog Park Equipment









Nice Turn Model: RECF0013XX



Step Up Model: RECF0005XX



Through the TargetModel: RECF0006XX



Climb and Sit
Model: RECF0002XX



Limbone, Anyone? Model: RECF0003XX



Hurdle Jump Model: RECF0007XX Sold as a set of 4



Through the Tunnel Model: RECF0004XX



Walk the Plank Model: RECF0015XX



Leash Holder Model: RECF0022XX



Jump Through
Model: RECF0014XX



Let's Rest Model: RECF0009XX



High Jump Model: RECF0011XX

Dog Park Equipment Packages





Features:

- Beginner course
- Discounted package pricing
- 32' x 37' recommended area
- Package includes Jump Through, Stepping Up, Let's Rest, Camel Hump Climber, Home Sweet Home, and Nice Turn





Model: RECF0017XX

Features:

- Intermediate course
- Discounted package pricing • 28' x 33' recommended area
- Package includes Dog Log, Jump Through, Home Sweet Home, High Jump, Stepping Up, and Climb and Sit



Master Companion

Model: RECF0016XX

Features:

- Advanced course
- Discounted package pricing
- 44' x 34' recommended area
- Package includes Through the Target, Dog Log, Walk the Plank, Limbone Anyone, Over and Under, and Home Sweet Home









Features:

- Discounted package pricing
- 30' x 27' recommended area
- Package includes Jump Through, Stepping Up, Home Sweet Home, and Nice Turn







Beggin' For More

Model: RECF0020XX Features:

- Large area course
- 35' x 64' recommended area
- Package includes Camel Hump Climber, Through the Tunnel, Home Sweet Home, Dog Log, Jump Through, Let's Rest, Walk the Plank, High Jump, Stepping Up, and Over and Under











Model: RECF0021XX

Best in Show

Features:

- 51' x 52' recommended area
- Package includes all dog play products except Hurdle Jump and Leash Holder







Complete YOUR Space

With Just One Company

Superior Shade -

We offer shade structures for nearly every application. Shop our collection when looking for:

- Playground Shades
- Site Furnishing Shades
- Picnic Area Shades
- Bleacher Shades
 - And More!

Visit srpshade.com to learn more.

Superior Shelter

We offer shelter structures that provide protection from both the weather and the sun. Shop our collection when looking for:

- Picnic Pavilions
- Bleacher Covers
- Wayfinding Kiosks
 - And More!

Visit srpshelter.com to learn more.

Superior Amenities

We offer a full line of benches, tables, and trash receptacles in a variety of styles.

Shop our collection when looking for:

- Tables
- Benches
- Trash Receptacles
 - Bike Racks
 - And More!

Visit srpsiteamenities.com to learn more.







We Make It **Easy to Buy**

Ordering is as easy as contacting your local Superior sales representative. They'll answer any questions and provide up-to-date pricing and shipping information for our products. To start, visit srpplayground.com/find-a-rep to find your local representative's contact information. Superior also makes it easy for clients to buy by utilizing reputable national purchasing cooperatives.

State-Specific Opportunities



The NASPO ValuePoint Cooperative Purchasing Organization is available to all public agencies, institutes of higher education, political subdivisions, and, in some cases, non-profit organizations in states who have obtained a NASPO ValuePoint Participating Addendum. Currently, we have partnered with the following states under NASPO ValuePoint Master Agreement No.: PO-10700-00015854.

- California
- lowa
- Kansas
- New Mexico
- Oregon

For Government Entities



BuyBoard is an online purchasing cooperative that gives its members best pricing on products, equipment, and services that they use every day. Members save time and resources because the competitive procurement process has already been completed. BuyBoard's nationwide members include those in public schools, municipalities, county government, and all types of local government agencies and non-profits.



HGACBuy is a cooperative purchasing network available to local governments, state agencies, and certain non-profit corporations nationwide. All products offered by HGACBuy have been awarded through a public competitive process. To become a member of HGACBuy and to view products like ours, visit hgacbuy.org.



GSA Advantage! is an online cooperative purchasing program that provides access to thousands of products and services. State and local government entities can take advantage of this buying power to get you the best value and price.

For Businesses



A UNITED COMMENSTY BAHE COMPANY

South Carolina

South Dakota

Washington

And More!

Utah

Navitas Credit Corporation is a nationwide direct lender with a focus on small and medium sized businesses. Navitas provides capital in the form of leases and loans to assist businesses in acquiring the equipment and financing they need to grow and stay competitive.

For Everyone

Our Certified Partners have extensive knowledge and training in all Superior products. Find your closest representative by visiting srpplayground.com and clicking "Contact a Representative."

We Meet or Exceed **Industry Standards**

In our effort to provide safer, quality play products for children, our products meet or exceed the standards set forth by the below organizations. Additionally, we follow our own strict in-house standards and guidelines.



International Play Equipment Manufacturers Association™

In the interest of playground safety, the International Play Equipment Manufacturers Association (IPEMA™) provides a thirdparty certification service whereby a designated independent laboratory, TÜV SÜD America Inc., (TÜV), validates an equipment manufacturer's certification of conformance to the standards below.

- ASTM F1487-11, excluding sections 7.1.1, 10 and 12.6.1: Standard Consumer Safety Performance Specification for Playground Equipment for Public Use
- CAN/CSA-Z614-14, excluding clauses 9.8, 10, and 11: Children's Playspaces and Equipment

A list of current validated products may be viewed on their website at www.ipema.org. SRP is a member of this organization.



American Society for Testing and Materials

The American Society for Testing and Materials (ASTM) is an independent and world renowned developer of

technical standards utilized in testing a multitude of products. ASTM developed F1487 Standard Consumer Safety Performance Specifications for Playground Equipment for Public Use. The current standard is F1487-11, published in 2011.



U.S. Consumer Product Safety Commission

The U.S. Consumer Product Safety Commission (CPSC) presents safety guidelines through the publication of

their Public Playground Safety Handbook. This handbook promotes greater safety awareness among those who purchase, install, and maintain public playground equipment. The handbook can be viewed on the CPSC's website, cpsc.gov.



The U.S. Access Board is a federal agency that promotes equality for people with disabilities. They've developed guidelines and standards for built environments, such as playgrounds.

ISO 9001 and ISO 14001

ISO industry certification processes are issued by International Organization for Standardization. ISO 9001 is used to measure manufacturing standards and to certify company compliance with quality management systems covering design, development production, installation, inspection, and testing. ISO 4001, also known as the "Green Certification," specifies the requirements of an organization having an environmental management system (EMS). SRP's steel playground line is manufactured in an ISO 9001 and ISO 14001 certified facility.

PCI 4000

Certification by the Powder Coating Institute recognizes competency and processes in place to consistently produce highquality powder coated products. PCI certification is the result of an extensive and rigorous audit process and SRP's steel playground manufacturing facility has this certification.

In-House Standards

At Superior, we only use quality playground materials. Our playgrounds are proudly made in the USA and are built to last.

To ensure the safest play for your children, we offer:

- Quality control inspection on all parts and shipments
- All products must pass inspection in our IPEMA Certified In-House Testing Facility
- In-house production of most products
- All products meet or exceed CPSC, ASTM, and ADA Safety Guidelines
- On-staff CPSI certified employees
- Local field factory trained installation technicians
- Direct connect component attachment system
- Products constructed from Allied's heavy-wall galvanized steel tubing, which is protected by Allied's patented Flo-Coat® process that uses triple-coat corrosion protection (zinc, conversion coating, and clear topcoat) to provide a smooth, shiny appearance that is unmatched in strength and durability

We Use Quality Playground Materials

Learn more about the materials we use in our playgrounds by visiting srpplayground.com/why-superior/materials.





Our Leading Warranty

Our warranty guarantees years of unlimited fun. View our full warranty by visiting us online at srpplayground.com/warranty.

Superior Recreational Products (SRP) warrants that its product will be free from defects in materials and workmanship as well as maintain structural integrity for the periods listed below from the date of invoice and once SRP has been paid in full. This warranty is in effect only if the product has been assembled and installed strictly in accordance with the setup instructions provided by SRP, good construction practices, and has been subjected only to normal use and exposure.

- Lifetime* Warranty on playground steel and recycled posts, all stainless steel hardware, c-line fittings, and aluminum post caps
- 20-Year Limited Warranty on steel Shade structures
- 15-Year Limited Warranty on playground pipes, rungs, loops and rails, roto-molded plastics, HDPE plastic sheets, punched steel decks, and recycled decks
- 10-Year Limited Warranty on shade fabric and Ascend Rope Climber cable breakage
- 5-Year Limited Warranty on powder coat and climber nets
- 3-Year Limited Warranty on electronic play and Ascend Rope Climber flexible rubber belting
- 1-Year Limited warranty on moving parts, Shade cable, and materials not covered above

Limited Warranty: Structural Steel

SRP offers a *Lifetime Limited Warranty on structural steel frames against failure due to rust-through corrosion under normal environmental conditions. Should the parts need to be replaced under the warranty, SRP will manufacture and ship new replacement parts at no charge for the first ten years, thereafter pro-rated at 50% for the second ten years and 25% from there on. Workmanship is warranted for a period of five years. This steel warranty shall be void if damage to the steel is caused by the installer or from physical damage, damage by salt spray or sprinkler systems, contact with chemicals, chlorine, pollution, misuse, vandalism, or any act of God.

Limited Warranty: Powder Coat

Superior Recreational Products offers a 5-year Limited Warranty for standard powder coating and a 7-Year Limited Warranty for Corrosion Defense Package powder coating to the original purchaser. This Limited Warranty is for factory applied finish only. Damage occurring from shipping, erection, vandalism, accidents, or field modification is not covered in this limited warranty and will require field touch-up immediately and periodically thereafter. The owner must report any defect in powder coat at the time the installation is completed. Not covered by this Limited Warranty are acute angles, welds, and end plates.

The Limited Warranty for powder coating provides the following after a 5-year exposure period when applied according to the recommendations listed on the product's technical data sheet and appropriate surface preparation has been utilized.

- The coatings shall retain their original color with a ΔE of <7.5 units for high chroma colors (yellows, reds, oranges, etc.) and a ΔE of<5.0 units for low chroma colors, when tested in accordance with ASTM D 2244
- The coating shall retain a minimum of 50% of its original gloss level after washing, when tested in accordance with ASTM D 523.
- The coating shall exhibit chalking no worse than numerical rating of 6, when evaluated in accordance with ASTM D 659-80.

Stainless Steel Series (Powered by Playdale Playgrounds)

Playdale Playgrounds warrants its products to the original customer to be free from structural failure due to defect in materials or workmanship during normal use and installation in accordance with the published specifications. The warranty shall commence on the date of the invoice and terminate at the end of the period on the full warranty statement. The warranty is valid only if the products are installed properly and in conformance of the specifications, installation guides. Playdale Playgrounds design layout, and properly maintained in accordance with the maintenance schedule provided within the installation instructions. Playdale Playgrounds reserves the right to accept or reject any claim in whole or in part. Playdale Playgrounds will not accept the return of any product without prior approval by Playdale management.

Electronic Play

SRP quarantees the speakers, sound chips, and circuit boards used in the production of their electronic play products for 3 years, against electronic failure caused by manufacturing defects. This guarantee does not include failure as a result of any form of misuse, vandalism or neglect including, but not limited to accidental damage while changing the batteries or servicing the internal electronics, a failure to follow the battery replacement guide, the troubleshooting guide or the care and maintenance instructions for the electronics units.

Pricing, Cancellation, Return, and Shipping Policies

All prices are F.O.B. factor and do not include freight, installation, shipping and handling, surfacing, or applicable taxes. All prices listed were current at the time of printing and in U.S. currency. Prices are subject to change without notice. To view our return policy, please visit superior recreational products.com/returns. For information on Return $Material\ Authorizations\ please\ call\ 1.800.327.8774.\ \ To\ view\ our\ shipping\ policy,\ please\ visit\ superior recreational products.com/shipping.\ For\ any\ further\ information,\ please\ visit\ superior recreational products.$

*For the purpose of this warranty, lifetime encompasses no specific term of years, but rather that seller warrants to its original customer for as long as the original customer owns the product and uses the product for its intended purpose that the product and all parts will be free from defects in materials and manufacturing workmanship. This warranty does not cover damage caused by vandalism, misuse or abuse, altered or modified parts, or cosmetic damage such as scratches, dents, or fading or weathering and normal wear and tear. This warranty is valid only if the structures are installed in conformity with instructions provided by Superior Recreational Products using approved Superior Recreational Products parts. Superior Recreational Products will deliver the repaired or replacement part or parts to the site free of charge, but will not be responsible for labor or the labor costs of replacement. Warranty claims must be filed within the applicable warranty period and accompanied by

Color Options

Metal Colors

Gloss Matte or Metallic

Plastic Colors




Activity Panel & Panel Colors



Shade Colors | More Available!



Steel Deck Colors



Recycled Deck & Post Colors



Ascend Rope Colors



Belt Seat Colors



191

Color Schemes



Nature Trail

- Brown
- Spring Green
- Orange
- Beige
- Beige Shade Color Recommendation



Northern Lights

- Champagne
- Ice Mint
- Starlight
- Blue
- Silver



Robin Egg

- Brown
- Beige
- Azure
- Cream

Del Rio

Vanilla

Azure

Beige

Orange

Beige

Synthwave

Ocean

Champagne

Royal Purple

Chartreuse

Royal Purple



Circus

- Red
- Yellow
- Sky Blue
- Yellow



Spring Sprout

- Vanilla
- Spring Green
- Beige

Terra

Rivergum

Burgundy

Spring Green

Beige

Beige



Electric

- Champagne
- Chartreuse
- White
- Blue





Van Gogh

- Metallic
- Bronze
- Champagne
- Periwinkle
- Steel Gray



Macaw

- Champagne
- Sky Blue
- Orange

Orchid

Vanilla

Orange

Orange

Chartreuse

Royal Purple



Aqua Vista

- White
- Orange



- **Americana**
 - Vanilla
 - Blue
 - Sky Blue
 - Red
 - True Blue



Spring Bloom

- Sky Blue
- Spring Green
- () White
- Orange
- Rivergum



Forest

- Burgundy Beige
- Green
- Beige

Vanilla

Sage

Beige

Cream

Royal Purple

Wisteria Garden





- Metallic
- Butterscotch
- Azure
- Steel Gray



Pistachio

- Vanilla
- Chartreuse
- Beige Burgundy
- Lime



Spring Storm

- Champagne
- Spring Green
- Black
- Sky Blue
- Lime

Oasis



- Blue
- Orange
- Spring Green
- True Blue





1050 Columbia Drive Carrollton, GA 30117

866.699.4339

srpplayground.com

















